

ROTARY UNIONS

for Machine Tools | Machining Centers | Transfer Lines

Machine Tool Catalog



MT 233 US www.deublin.com

4 Steps to Finding the correct Union Series for your Machine Tool Application

- Does the machine have a single supply connection (for example, coolant) or multiple connections (such as a combination of coolant, air, and hydraulic oil)?
- What fluid or fluids must be transferred by the rotary union?
- What is the maximum pressure required?
- **4** What is the maximum spindle speed required?

1	2	3		4	· Maximum Speed (rp	om)			
No of inputs	Fluid(s) to Transfer	Max. Pressure	up to 12,000	up to 15,000	up to 20,000	up to 24,000	over 24,000		
	Coolant or MQL (always present	up to 105 bar	1116 series (p. 13) up to 70 bar	1005 series (p. 11) 1101 series (p. 12)		Contact Deublin			
	during rotation)	up to 150 bar		1108 series (p. 14) a	nd 1113 series (p. 20)		Contact Deublin		
		up to 180 bar	9012-810 series (_I	p. 28) up to 110 bar	1117 series (p. 23)				
	Coolant or MQL – unlimited dry run possible –	up to 140 bar	902 series (p. 22) up to 80 bar		ies (p. 15) ies (p. 20)	1111 series (p. 16) 1103 series (p. 20)	1109 series (p. 16)		
	(rotation with no coolant is possible)	up to 150 bar		1109 series (p. 16) a	nd 1103 series (p. 20)		Contact Deublin		
	is possible)	up to 210 bar		112	21 series (p. 24 and p.	28)			
Single	Coolant or MQL or Compressed Air – dry run possible – (operation without coolant possible)	up to 140 bar	1114 serie	es (p. 17) and 1103 se	ries (p. 20)	1114 series (p. 18) 1103 series (p. 20)	1114 series (p. 18 and p. 22)		
S			993-880 series (p	p. 28) up to 80 bar	1124 series (p.	25 and p. 28) and 115	64 series (p. 26)		
		up to 150 bar		1114 series (p. 18) a	nd 1103 series (p. 20)		1124 series (p. 25)		
	,	up to 210 bar			1159 series (p. 27)				
	Coolant, Cutting Oil, MQL, Compressed Air	up to 140 bar		1124 series (p. 19)					
	Multi-Media Hydraulic, Coolant, Lubricant, MQL, Compressed Air (for defined dry run cycles)	up to 70 bar	1116 (p. 21) and 1005 series (p. 21 up to 10,000 rpm)	1101 series (p. 21) up to 105 bar	Contact Deublin				
	Leak Sensor Technology	up to 150 bar		SpindleShi	eld® series 1103 and	1113 (p. 20)			
No of inputs	Fluid(s) to Transfer	Max. Pressure	ı	up to 10,000		up to 12,00	0		
	Hydraulic Oil +	up to 40 bar			2620-004-252 (p. 29)				
	Hydraulic Oil	up to 140 bar			2620-04x-xxx (p. 29)				
	Hydraulic Oil + Compressed Air	up to 140 bar			2620-16x-xxx (p. 29)				
	Coolant + Compressed Air	up to 140 bar			2620-26x-xxx (p. 29)				
Multiple	Compressed Air + Compressed Air	up to 10 bar			2620-52x-xxx (p. 29)				
2	Hydraulic Oil + Cooling Oil + Compressed Air + Coolant	up to 140 bar	2630, 264	40, 2650 series (p. 30)					
	Hydraulic Oil + Cooling Oil + Compressed Air + Coolant	up to 140 bar	260x series	(p. 31) up to 7.000 rp	m	Contact Deub	olin		
	Multi-media Hydraulic, Coolant, Cooling Water, MQL, Compressed Air, Vacuum	up to 200 bar		i-Passage series (p. 3 o to 6.000 rpm	2)	Contact Deublin			
Bearing-			ur aringless (two-piec		M	lulti-passage unions	S		

SUBJECT TO BOTH TECHNICAL AND DIMENSIONAL CHANGES WITHOUT PRIOR NOTICE – UNLESS SPECIFICALLY TOLERANCED ALL DIMENSIONS ARE FOR REFERENCE. ALL DIMENSIONS IN MM, EXCEPT AS NOTED OTHERWISE.

How to get the most value from this catalog

If you are less familiar with machine tool applications of rotary unions, or if you would like a quick review, first please read the "Information" sections. These sections contain important details about designing, installing and using rotary unions in machine tools.

If you understand completely the principles of designing machines to use rotary unions, please use either the Selection Chart on the inside cover or Table of Contents to find the appropriate product page. These pages contain dimensions, performance data, and other necessary application information.

If you don't see what you need, please contact your local Deublin office directly. Telephone, email, and address information are shown on the back cover of this catalog. Unions in this catalog are representative

of most common applications, but other variations are available. Deublin can customize the interface between machine and union, such as hose connections or rotor threading, to your specifications. Also, Deublin easily can develop complete unions to meet special pressure, speed, or media requirements.

"If you don't see it, we probably have it.

If we don't have it, we can create it."



Deublin Rotor-mounted Union on vertical machining center.

Table of Contents

Information	
	4
Operating Principles of Rotary Unions Selecting the Right Union for Your Application	5, 6
Mounting Tolerances	3, 0 7
Drain and Supply Hose Connections	8
Installation Techniques	9
Coolant Filtration and Maintenance	10
Thread Equivalence	10
Bearing-Supported Unions	
"Closed Seal" Designs – when media is present during rotation	1
1005, 1101, 1116, 1108	11-14
Pop-Off® Designs – when rotation without media is possible	
1109, 1111	15-16
AutoSense® Designs – when both coolant and pressurized dry air are used interchangeably	
1114	17-18
AutoSense Plus® Designs	19
SpindleShield® Designs – leak sensor	
1103, 1113	20
1-Passage Design for various media combinations 1005/1101/1116	21
Flange Design 902, 1114	22
Bearingless Unions	
Dearing 1000 Official	
"Closed Cool" Decigns when madic is always present during ret	tation
"Closed Seal" Designs – when media is always present during rot	tation 23
1117 Pop-Off® Designs – when rotation without media is possible 1121 AutoSense® Designs – when both coolant and pressurized dry	23 24
1117 Pop-Off® Designs – when rotation without media is possible 1121 AutoSense® Designs – when both coolant and pressurized dry are used interchangeably	23 24 air
1117 Pop-Off® Designs – when rotation without media is possible 1121 AutoSense® Designs – when both coolant and pressurized dry are used interchangeably 1124, 1154, 1159	23 24 air 25-27
Pop-Off® Designs – when rotation without media is possible 1121 AutoSense® Designs – when both coolant and pressurized dry are used interchangeably 1124, 1154, 1159 Compact Bearingless Cartridge Models	23 24 air
1117 Pop-Off® Designs – when rotation without media is possible 1121 AutoSense® Designs – when both coolant and pressurized dry are used interchangeably 1124, 1154, 1159 Compact Bearingless Cartridge Models Multi-Passage Unions	23 24 air 25-27
Pop-Off® Designs – when rotation without media is possible 1121 AutoSense® Designs – when both coolant and pressurized dry are used interchangeably 1124, 1154, 1159 Compact Bearingless Cartridge Models	23 24 air 25-27
1117 Pop-Off® Designs – when rotation without media is possible 1121 AutoSense® Designs – when both coolant and pressurized dry are used interchangeably 1124, 1154, 1159 Compact Bearingless Cartridge Models Multi-Passage Unions 2-Passage Designs – for various media combinations 2620 3 to 5-Passage Designs – for various media combinations	23 24 air 25-27 28
Pop-Off® Designs – when rotation without media is possible 1121 AutoSense® Designs – when both coolant and pressurized dry are used interchangeably 1124, 1154, 1159 Compact Bearingless Cartridge Models Multi-Passage Unions 2-Passage Designs – for various media combinations 2620 3 to 5-Passage Designs – for various media combinations 2630, 2640, 2650	23 24 air 25-27 28
1117 Pop-Off® Designs – when rotation without media is possible 1121 AutoSense® Designs – when both coolant and pressurized dry are used interchangeably 1124, 1154, 1159 Compact Bearingless Cartridge Models Multi-Passage Unions 2-Passage Designs – for various media combinations 2620 3 to 5-Passage Designs – for various media combinations	23 24 air 25-27 28
Pop-Off® Designs – when rotation without media is possible 1121 AutoSense® Designs – when both coolant and pressurized dry are used interchangeably 1124, 1154, 1159 Compact Bearingless Cartridge Models Multi-Passage Unions 2-Passage Designs – for various media combinations 2620 3 to 5-Passage Designs – for various media combinations 2630, 2640, 2650 3 to 8-Passage Multi-Channel Designs – for various media	23 24 air 25-27 28
Pop-Off® Designs – when rotation without media is possible 1121 AutoSense® Designs – when both coolant and pressurized dry are used interchangeably 1124, 1154, 1159 Compact Bearingless Cartridge Models Multi-Passage Unions 2-Passage Designs – for various media combinations 2620 3 to 5-Passage Designs – for various media combinations 2630, 2640, 2650 3 to 8-Passage Multi-Channel Designs – for various media combinations 260x Up to 10-Passage Hybrid-Multi-Passage Designs –	23 24 air 25-27 28 29 30
Pop-Off® Designs – when rotation without media is possible 1121 AutoSense® Designs – when both coolant and pressurized dry are used interchangeably 1124, 1154, 1159 Compact Bearingless Cartridge Models Multi-Passage Unions 2-Passage Designs – for various media combinations 2620 3 to 5-Passage Designs – for various media combinations 2630, 2640, 2650 3 to 8-Passage Multi-Channel Designs – for various media combinations 260x Up to 10-Passage Hybrid-Multi-Passage Designs – for various media combinations	23 24 air 25-27 28 29 30
Pop-Off® Designs – when rotation without media is possible 1121 AutoSense® Designs – when both coolant and pressurized dry are used interchangeably 1124, 1154, 1159 Compact Bearingless Cartridge Models Multi-Passage Unions 2-Passage Designs – for various media combinations 2620 3 to 5-Passage Designs – for various media combinations 2630, 2640, 2650 3 to 8-Passage Multi-Channel Designs – for various media combinations 260x Up to 10-Passage Hybrid-Multi-Passage Designs – for various media combinations Slip Rings	23 24 air 25-27 28 29 30 31 32
Pop-Off® Designs – when rotation without media is possible 1121 AutoSense® Designs – when both coolant and pressurized dry are used interchangeably 1124, 1154, 1159 Compact Bearingless Cartridge Models Multi-Passage Unions 2-Passage Designs – for various media combinations 2620 3 to 5-Passage Designs – for various media combinations 2630, 2640, 2650 3 to 8-Passage Multi-Channel Designs – for various media combinations 260x Up to 10-Passage Hybrid-Multi-Passage Designs – for various media combinations Slip Rings Slip Rings	23 24 air 25-27 28 29 30 31 32
Pop-Off® Designs – when rotation without media is possible 1121 AutoSense® Designs – when both coolant and pressurized dry are used interchangeably 1124, 1154, 1159 Compact Bearingless Cartridge Models Multi-Passage Unions 2-Passage Designs – for various media combinations 2620 3 to 5-Passage Designs – for various media combinations 2630, 2640, 2650 3 to 8-Passage Multi-Channel Designs – for various media combinations 260x Up to 10-Passage Hybrid-Multi-Passage Designs – for various media combinations Slip Rings Slip Ring Series SRC with Combo Slip Ring Series SRD with Combo	23 24 air 25-27 28 29 30 31 32
Pop-Off® Designs – when rotation without media is possible 1121 AutoSense® Designs – when both coolant and pressurized dry are used interchangeably 1124, 1154, 1159 Compact Bearingless Cartridge Models Multi-Passage Unions 2-Passage Designs – for various media combinations 2620 3 to 5-Passage Designs – for various media combinations 2630, 2640, 2650 3 to 8-Passage Multi-Channel Designs – for various media combinations 260x Up to 10-Passage Hybrid-Multi-Passage Designs – for various media combinations Slip Rings Slip Rings	23 24 air 25-27 28 29 30 31 32

Please see page 6 for further explanations to the individual series.

Deublin offices and contact information

Back Cover

Operating Principles of Rotary Unions

Advantage of Through-Spindle Coolant (TSC)

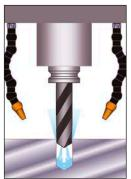
Nearly all modern machine tools and machining centres are equipped with so-called "flood coolant". High-speed cutting tools require both cooling and lubrication to reduce the rate of tool wear and to prevent overheating, which degrade the tool's strength. Flood coolant systems spray coolant fluid onto the work piece near the cutting tool. But for many machining operations, such as milling or hole drilling, these systems are less effective at getting coolant fluid to the cutting edge.

Without coolant, the flutes of the cutting tool can become packed with swarf, and the cutting edge loses hardness due to overheating. This leads to excessive wear and short tool life. Poor swarf removal also can cause a poor surface finish on the work piece.

In machining centres with through-spindle coolant (TSC), coolant fluid is conducted directly through the cutting tool to cool the cutting edge, reduce friction, and remove swarf. Coolant flows axially through a rotary union into the spindle and toolholder directly to the heat source. Compared to flood coolant systems, TSC pays for itself in terms of lower operating costs for tools and coolant. Better control of tool overheating also allows faster feed rates and higher productivity.







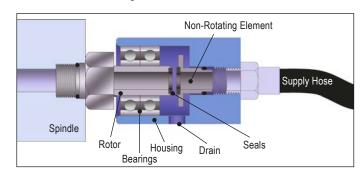
Through-Spindle Coolant

How Rotary Unions Work

A rotary union is a precision mechanical device used to transfer coolant fluid or media from a stationary source, such as a pump, into a rotating device, such as a spindle with cutting tool. The typical coolant fluid is water-based, consisting of approximately 85–95% water for cooling, 2–12% oil for lubricating the cutting edge, and a small amount of other chemicals for keeping the water and oil mixed and for other purposes. Deublin Rotary Unions also can transfer compressed air/oil mist, known as Minimum Quantity Lubrication (MQL), cutting oils, and even dry air. The exact capabilities vary by model number, so please consult the product pages of this catalog for details.

In certain machine tool applications, rotary unions also are used to transfer hydraulic fluid or air for clamping or sensing.

Parts of a Rotary Union



As shown in the picture above, a typical rotary union consists of a rotor that spins at the same speed as the machine tool spindle, a non-rotating element that closes precisely against the rotor, a housing that connects the supply hose to the non-rotating element, and seals that contain the coolant fluid. Bearing-supported unions connect the rotor to the housing with one or more bearings. Bearingless unions omit these bearings. Depending on the application, the housing may have one or more drain connections.

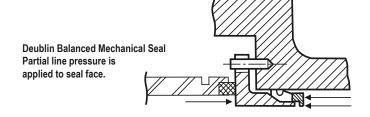
Seals are the heart of the rotary union. They must contain very high pressures while rotating at very high speeds. At 20,000 rpm, for example, the seals of a Deublin 1121 series coolant union are moving at a relative speed of nearly 16 feet per second (5 metres per second), while containing 2030 psi (140 bar) of fluid pressure!



Micro-lapped Deublin seal

For positive sealing, smooth rotation, and long service life, all Deublin seals are micro-lapped with proprietary machines and compounds to achieve an optical flatness of 2 light bands (23 millionths of an inch, or 0.58 microns). In addition, all Deublin coolant unions use seals made from special grades of silicon carbide. Deublin seals therefore have superior resistance to wear and heat accumulation, compared to lesser materials.

Finally, Deublin Rotary Unions are designed with balanced mechanical seals. With this technology, seal contact pressure and thrust load on the spindle are minimised, regardless of operating pressure. This reduces seal wear even further, resulting in longer life and more reliable performance.



Selecting the right Union for your Application

Bearing-supported Rotor-mounted



Example: Deublin 1109 series

Bearing-supported Bore-mounted



Example: Deublin 1109 series

Bearingless



Example: Deublin 1117 series

Bearing or Bearingless?

Rotary unions for machine tool applications are available in bearing-supported and bearingless configurations. Each kind has advantages and disadvantages for the machine tool designer.

Bearing-supported unions are easy to install and replace, because of their one-piece design. Deublin makes two different mounting styles. The rotor-mounted style attaches to the spindle with a threaded rotor. The bore-mounted style slides into a precisely machined counterbore at the end of the spindle. A second advantage of both styles is that any leakage is channelled by the housing into a drain line. A third advantage is that rotor-mounted, bearing-supported unions absorb all axial forces (thrust load) on the spindle caused by coolant pressure. For both bore-mounted and bearingless unions, however, coolant pressure creates a certain thrust load on the spindle.

Bearingless unions provide the machine tool designer with several advantages. First, eliminating bearings reduces cost while allowing an increase in maximum rpm. Second, since only a small rotor is directly attached to the spindle, there is no possibility for the union's housing to be a source of vibration. Third, without bearings the union is immune to side loading from, for example, too much tension in the coolant supply hose. Fourth, bearingless unions can be very small, ideal for applications with multiple, closely spaced spindles. However, bearingless unions must be installed in two pieces – the rotor and a small housing containing the non-rotating element and connection to the coolant supply. So, during installation, the micro-lapped seal faces are exposed and must be handled carefully.



Deublin 1116 Bearing-Supported Unions on Automotive Transfer Line.



Deublin 1117 Bearingless Unions on Automotive Transfer Line.

Selecting the right Union for your Application

Which Deublin Seal Technology?

Deublin offers five different seal technologies, in order to provide the best solution for every machining application. Only Deublin can offer such flexibility to the machine tool designer.

"Closed Seal": As the name indicates, the seals stay closed with or without coolant pressure. Therefore, drain lines generally are not required. However, all rotary unions operate with a thin film of media between the seals. Over time, small, nearly invisible quantities of media can migrate across the seal faces. Proper venting provisions therefore should be made. Closed seal unions generally are less affected by extremely contaminated coolant than other designs. However, closed seal unions are suitable for dry running, according to model.

Pop-Off®: This kind of seal closes only when pressure is applied. When pressure is removed, the seal faces separate by a very small distance. This eliminates friction and seal wear during operation without coolant, and therefore allows unlimited "dry running" at high speeds. Pop-Off® designs should be considered when machining will occur with and without through-spindle coolant (TSC). Because the seals separate during tool changes, when coolant pressure is off, residual coolant in the supply hose and spindle can drain through the seal faces. Therefore, a Pop-Off® union always requires a downward-pointing drain line to direct such residual coolant into the sump. Also note that Pop-Off® unions are not intended for extended operation with pressurised dry air.

AutoSense®: This technology combines the best features of Pop-Off® and controlled leakage designs. Like Pop-Off® designs, AutoSense® seals close when coolant pressure is applied to contain the coolant fluid, and detach from each other without pressure thus allowing unlimited dry running. Like controlled leakage designs, AutoSense® seals handle pressurised dry air by creating a microscopic gap between the seal faces. AutoSense® unions handle coolant, MQL, and dry air, by sensing the kind of media and automatically changing seal operation in response. As with Pop-Off® seals, a drain line generally is required.

AutoSense Plus®: The latest in a series of Deublin innovations, this technology combines the best features of AutoSense® and Pop-Off® "Micro Stroke". The advantage of AutoSense Plus® is that it allows for the use of cutting oil in addition to coolant, MQL, and dry air.

Like the AutoSense® function, AutoSense Plus® senses the type of media and pressure, and automatically changes seal operation in response. The user is able to use all these media with a single connection to the union, and without the need for any additional intervention or control. As with AutoSense® and Pop-Off® seals, a drain line is generally required.

The table below summarizes the operation of each seal technology with different media.

		Seal Technology									
Media	"Closed Seal" (1005, 1101, 1108, 1116, 1117 series)	Pop-Off® (1109, 1111, 1121 series)	AutoSense Plus® (1114-1xx, 1124-1xx, 1154-1xx series)	AutoSense® (1114, 1124, 1154, 1159 series)							
No pressure	New enhanced dry run models	Seals open automatically to prevent dry running									
Compressed Air	available, contact Deublin	Not recommended with rotation	Migra gan batuaan aagla t	tween seals to prevent dry run damages							
MQL			iviicio-gap between seals ti	o prevent dry run damages							
Coolant – water soluble –	Seals ar	e closed									
Cutting Oil – not water soluble –				Micro-gap, contact Deublin							

Deublin engineers can help you choose the best technology for your application.

Mounting Tolerances

The interface between spindle and union must be manufactured to precise tolerance to ensure accurate, vibration-free operation. Bearingless unions and rotor-mounted, bearing-supported

unions require the spindle end to be machined according to the following dimensions and tolerances:

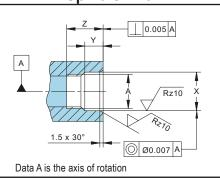
Table shows reference data:

Please refer to the dimensions on the individual drawing when dimensioning the spindle.

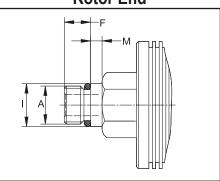
Rotor Cor	nection		Rotor Pilot		Spindle	Tightening		
A	F	Н	I	М	Х	Υ	Z	Torque
5⁄8-18 UNF	9/16"	15/16"	0.6555" / 0.6553"	3/16"	0.6560" / 0.6556"	9/32"	13/16"	35 Nm
5⁄ ₈ -18 UNF	9/16"	15/16"	0.6249" / 0.6246"	3/32"	0.6254" / 0.6250"	3/16"	9/16"	35 Nm
M16 x 1.5	11	24	17.993 / 17.988	5	18.000 / 17.995	8.5	17	35 Nm
M16 x 1.5	11	24	16.025 / 16.020	5	16.037 / 16.027	7	17	35 Nm
M14 x 1.5	12	24	14.494 / 14.486	5	14.508 / 14.500	7	18	25 Nm
M12 x 1.25	11	24	13.994 / 13.989	5	14.005 / 14.000	7	17	15 Nm
M12 x 1 / M12 x 1.25	13	15	12.994 / 12.989	6	13.005 / 13.000	9	23	15 Nm
M10 x 1	11	17	10.994 / 10.989	3	11.008 / 11.000	5.2	15	10 Nm
M8 x 1	12.5	15	8.995 / 8.991	3.5	9.006 / 9.000	6	18	4 Nm

All dimensions in millimetres unless otherwise indicated.

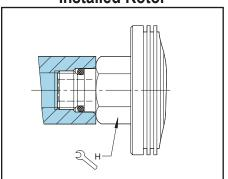
Spindle End



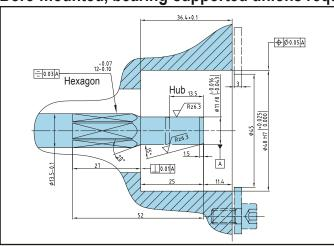
Rotor End

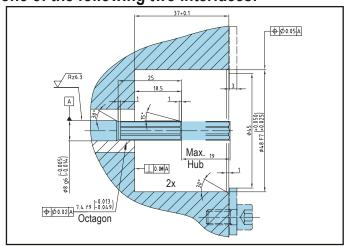


Installed Rotor



Bore-mounted, bearing-supported unions require one of the following two interfaces:



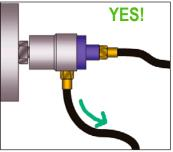


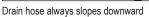
Drain and supply hose connections

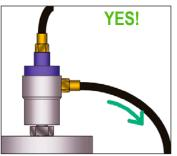
Drain Connections

All unions, even closed-seal designs, can experience migration of minimal amounts of media across the seal faces. Such media migration keeps the seals well lubricated and avoids the permanent seal damage that comes from dry running. In addition, even the best unions eventually will need replacement. Therefore, the machine tool designer should provide adequate drainage to prevent costly spindle damage.

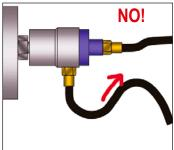
Deublin designs are very advanced, but even Deublin must obey the law of gravity! Therefore, it is critical that all drainage hoses and paths slope downward continuously, as shown in the diagrams below.



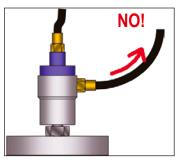




Drain hose always slopes downward



Part of drain hose slopes up



Drain hose slopes up from union

Supply Connection

Deublin Pop-Off®, AutoSense®, and "All-Media" unions offer unlimited "dry running" at high speeds. By allowing the seal faces to separate when coolant pressure is removed, seal wear during unpressurised operation is completely eliminated. One consequence is that the seals separate during tool changes,

Supply Hose Slopes Down from Union



Tool change with vertical spindle

When the supply line runs down from the rotary union, any coolant between union and control valve will remain in the hose during tool change. This reduces the amount of drainage from both the spindle nose and the union drain line.

allowing residual coolant in the supply hose and spindle to drain through the seal faces. Careful orientation of the coolant supply hose can dramatically reduce this effect, as shown in the diagrams below.

Supply Hose Slopes Up from Union



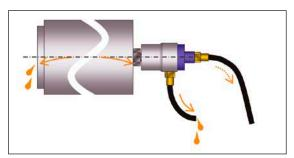
will flow down during tool change. This increases the amount of drainage from both the spindle nose and the union drain line.

When the supply line runs up

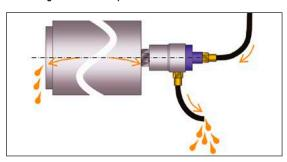
from the rotary union, any coolant

between union and control valve

Tool change with vertical spindle



Tool change with horizontal spindle




Tool change with horizontal spindle

Installation Techniques

Installing a Deublin Rotary Union is as easy as 1-2-3. For maximum life and reliability, maintenance engineers and service technicians need only to follow a few simple rules.

- 1. For bearing-supported, rotor-mounted unions, connect both supply and drain hoses to the union before mounting the union on the spindle. Otherwise, bearings in the union may become brinnelled or galled when the hose connections are tightened.
- Clean thoroughly the mounting surfaces of the spindle before mounting the union. The spindle pilot must be clean, with no chips, no burrs, and no dents. Otherwise, the union may exhibit runout and vibrate during rotation.
- 3. Make sure the drain hose runs downward continuously, with no "roller coaster" rises that could prevent proper drainage. If the spindle is horizontal, make sure that the union's drain hole is at 6 o'clock, pointing directly down. Deublin unions can do many things, but they can't break the law of gravity!

Following are examples of correct and incorrect installations, with an explanation of what is correct or incorrect about each example.



Examples of CORRECT Installations



RIGHT: Elbow fitting is used to avoid a tight bend in supply hose. Drain hose slopes downward.



RIGHT: Flexible hose between rigid supply pipe and union. Drain hose runs straight down.



RIGHT: Flexible hose between rigid supply pipe and union. Drain hose runs straight down.



RIGHT: Elbow prevents excessive side load on bearings when supply hose is pressurized.

Examples of INCORRECT Installations



WRONG: Drain line points up, which can flood the union's bearings.



WRONG: Union points up. Coolant contaminants will collect at the bottom and interfere with proper sealing.



WRONG: Union housing is rigidly attached to the spindle. Without 100% perfect alignment, this creates a side load leading to early bearing failure.



WRONG: Bend in supply hose is too tight. When pressurised, the supply hose may create a large side load on the union's bearings.

Coolant Filtration and Maintenance

Deublin unions are designed to handle the various coolant contaminants found in most manufacturing facilities. To ensure long union life and maximum productivity, however, coolant filtration should conform to ISO 4406:2017 Code 17/15/12, SAE 749 Class 5, or NAS 1638 Class 6, with a maximum particle size of 60 microns. For comparison, pumps (both fixed piston and variable volume) such as those used in coolant systems typically require ISO 4406:2017 Code 16/14/11 or better – in other words, half as much contamination as Deublin.

Only pure water should be used to make up for coolant evaporation. Calcium and magnesium salts in most tap water shorten coolant life, by depleting the chemicals in the coolant, by breaking down the water-oil emulsion, and by encouraging bacterial growth. These salts also can cause residue to build up inside the rotary union, leading to premature failure. One rule

of thumb is that each additional "grain of hardness" (equivalent to 17 ppm or 17 mg/l of calcium carbonate) increases your annual coolant consumption by one percent. Proper coolant maintenance also prolongs tool life and improves the surface finish of your parts.



Unacceptable (ISO 21/19/17 at 100x)



Acceptable (ISO 16/14/11 at 100x)

ISO 4406:2017	Code 17/15/12
Particle size (µm)	Particle per 100 ml
4 – 6	≤ 130,000
6 – 14	≤ 32,000
14 – 60	≤ 4,000

NAS 163	8 Class 6
Particle size (µm)	Particle per 100 ml
5 – 15	≤ 64,000
15 – 25	≤ 11,400
25 – 50	≤ 2,025
50 – 60	≤ 360

SAE 749-19	963 Class 5
Particle size (µm)	Particle per 100 ml
5 – 10	≤ 87,000
15 – 25	≤ 21,400
25 – 50	≤ 3,130
50 – 60	≤ 430



The larger the amount of particles in the media, the higher the wear rate of the rotary union. The residual contamination load should be at a maximum of 100 mg/L respectively at a maximum of 50 mg/L when processing aluminum.

Thread Equivalence

Parallel or "straight" threads are indicated in this catalog by the symbol "G". British Standard Parallel threads are known by several other names in different parts of the world. Common symbols for this thread style include: BSP, BSPP, BSSPI, BSPF, BSPG, PF, Rp, and G. British Standard parallel threads also may be referred to as British Gas, British Pipe Parallel or Parallel Fastening Thread. The reference standards are described in ISO 228/1 and JIS B0202.

American Standard Unified threads, indicated by UN or UNF, also are parallel. However, they are not the same as and do not mate with G threads, since the thread angle and shape are different.

The following examples are equivalent parallel threads:

G ¹/₄ cyl PF ¹/₄ R ¹/₄ Tr ¹/₄ BSP Rp ¹/₄

Tapered threads are indicated in this catalog by the symbols "PT" and "NPT". British Standard Taper threads are known by several other names, including: BSPT, BSPTr, PS, PT, R, and Rc. British Standard taper threads also may be referred to as Pipe Taper or Conical Thread. The reference standards are described in ISO 7/1 and JIS B0203.

American Standard NPT threads are also tapered, but not the same as PT threads. Both the thread angle and shape are different, so mating NPT with PT may not create a reliable seal.

The following examples are equivalent tapered threads:

R ½ keg G ½ co PT ¼ R ¼ Rc ¼ 1/4 BSPT



1005 Series "Closed Seal" Rotary Unions for Continuous Coolant Service

- · Single passage for coolant or MQL
- Closed seals for transfer line and similar applications
- Full-flow design has no obstructions to trap swarf or debris
- Bearing-supported with threaded rotor for easy installation
- Labyrinth system and large vents to protect ball bearings
- Balanced mechanical seals made from silicon carbide for long life even under difficult operating conditions
- Anodized housing and stainless steel rotor resist corrosion

Operating Data

Media Water-based Coolant

MQL (oil mist) up to 10 bar (145 psi)

Filtration ISO 4406:2017 Class 17/15/12, max. 60 micron

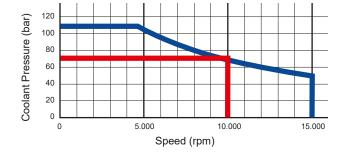
 Max. Speed
 15,000 min⁻¹
 15,000 rpm

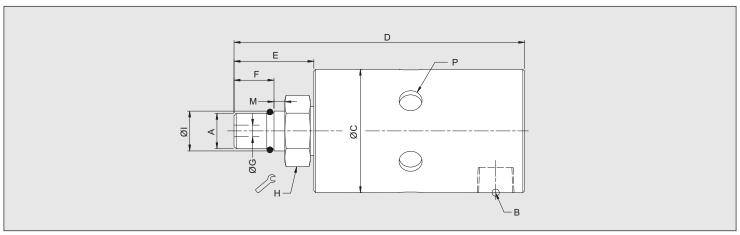
 Max. Pressure
 105 bar
 1,523 psi

 Max. Flow
 6.7 l/min
 1.8 gpm

 Max. Temperature
 71 °C
 160 °F







Other 1005 models are available for use with oil or dry air. Please refer to the Deublin Engineering Catalog.

	Ordering Number	B Supply Connection	C Overall Diameter	D Overall Length	P Vent Size Ø (6 x 60°)	A Rotor Connection	E Rotor Length	F Thread Length	G Bore Diameter	H Across Flats	I Pilot Diameter	M Pilot Length
æ	1005-704-434*	1/8 NPT	34	80	3 x Rp 1/8	M10 x 1 RH	22	11	3.4	17	10.994 10.989	5
Radial	1005-402-401	1/8 NPT	34	80	6.4	M10 x 1 RH	22	11	3.2	17	10.994 10.989	3
Rac	1005-402-448	⅓ NPT	34	80	6.4	M10 x 1 LH	22	11	3.2	17	10.994 10.989	3

^{*} Also allowed for hydraulics, compressed air and defined dry run cycles. For further information please contact Deublin.



1101 Series "Closed Seal" Rotary Unions for Coolant Service

- · Single passage for coolant or MQL
- Dry-running cycles and compressed air applications under rotation possible depending on the model (see *, **)
- Closed seals for transfer line and similar applications
- Full-flow design has no obstructions to trap swarf or debris
- · Bearing-supported with threaded rotor for easy installation
- Labyrinth system and large vents to protect ball bearings
- Balanced mechanical seals made from silicon carbide for long life even under difficult operating conditions
- Anodized aluminum components resist corrosion

Operating Data

Media Water-based Coolant

MQL (oil mist) up to 10 bar (145 psi)

Filtration ISO 4406:2017 Class 17/15/12, max. 60 micron

 Max. Speed
 15,000 min⁻¹
 15,000 rpm

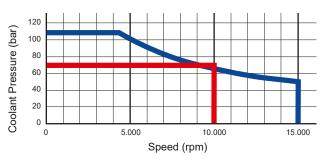
 Max. Pressure
 105 bar
 1,523 psi

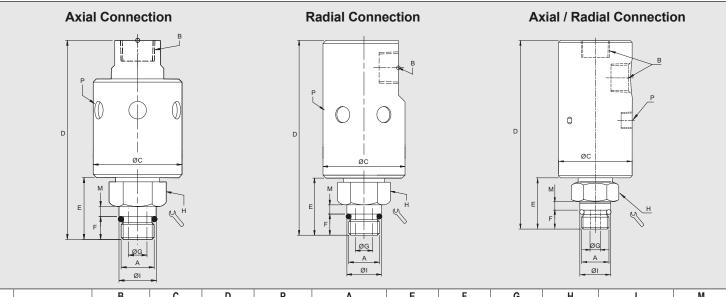
 Max. Flow up to
 24.3 l/min
 6.4 gpm

 Max. Temperature
 71 °C
 160 °F



DO NOT RUN DRY





	Ordering Number	B Supply Connection	C Overall Diameter	D Overall Length	P Vent Size Ø (6 x 60°)	A Rotor Connection	E Rotor Length	F Thread Length	G Bore Diameter	H Across Flats	I Pilot Diameter	M Pilot Length
_	1101-265-343**	G 1/4	43	95	3 x R 1/8	M16 x 1.5 LH	30	11	6	24	17.993 / 17.988	5
adial	1101-265-644**	G 1/4	43	91	3 x R 1/8	Flange TK-Ø 21	26	14.5	6	4 x M4	Ø 30.01 H6	8
~	1101-632-343	Rc 3/8	43	103	3 x Rc 1/8	M16 x 1.5 LH	30	11	6	24	17.993 / 17.988	5
÷	1101-202-651*	Rc 3/8	43	110	3 x Rc 1/8	M16 x 1.5 LH	30	11	6	24	17.993 / 17.988	5
Ą	1101-202-664*	Rc 3/8	43	110	3 x Rc 1/8	M12 x 1.25 LH	30	11	6	24	13.994 / 13.989	5
	1101-235-343	3/8 NPT	43	96	9	M16 x 1.5 LH	30	11	6	24	17.993 / 17.988	5
Axial	1101-235-238	³ ∕ ₈ NPT	43	100	9	5∕8-18 UNF LF	34	14.3	6	24	16.649 / 16.464	5
	1101-359-343	G 3/8	43	96	9	M16 x 1.5 LH	30	11	6	24	17.993 / 17.988	5
괃	1101-195-343	G 3/8	43	102	9	M16 x 1.5 LH	30	11	6	24	17.993 / 17.988	5

^{*} Also allowed for compressed air and defined dry run cycles with reduced operating data.

^{**} Also allowed for operation with hydraulic, compressed air and defined dry run cycles with reduced operating data. Please see page 21 multi-media application.



Media Water-based Coolant

MQL (oil mist) up to 10 bar (145 psi)

Filtration ISO 4406:2017 Class 17/15/12, max. 60 micron

 Max. Speed
 12,000 min⁻¹
 12,000 rpm

 Max. Pressure
 70 bar
 1,015 psi

 Max. Flow
 82 l/min
 21.6 gpm

 Max. Temperature
 71 °C
 160 °F

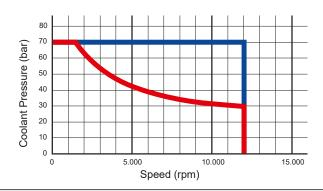


DO NOT RUN DRY

DEUBLIN

1116 Series "Closed Seal" Rotary Unions for Coolant Service

- · Single passage for coolant or MQL
- Dry-running cycles and compressed air applications under rotation possible depending on the model (see *, **)
- Closed seals for transfer line and similar applications
- Full-flow design has no obstructions to trap swarf or debris
- Bearing-supported with threaded rotor for easy installation
- Labyrinth system and large vents to protect ball bearings
- Balanced mechanical seals made from silicon carbide for long life even under difficult operating conditions
- · Anodized aluminum housing resists corrosion



Radial Connection Axial Connection g, R C D Ε F G Н Ordering Pilot Supply Overall Overall **Vent Size Rotor Connection** Rotor Thread Bore Across **Pilot Diameter** Number Connection Diameter Length Ø (6 x 60°) Length Length Diameter Flats Length 1116-048-059*** 1/4 NPT 44 115 5/8-18 UNF LH 33 16.649 / 16.644 5 9 14 9 24 1116-048-463*** 1/4 NPT 44 112 9 M16 x 1.5 LH 30 11 9 24 17.993 / 17.988 5 1116-063-463* G 3/8 44 112 9 M16 x 1.5 LH 30 11 9 24 17.993 / 17.988 5 1116-319-248 Ø25 Counter Bore 44 105 3 x 9.5 3/8 NPT 30 16 24 _ G 1/4 1116-485-463*** 112 9 M16 x 1.5 LH 24 44 30 11 9 17.993 / 17.988 5 1116-600-059 3/8 NPT 44 115 9 5/8-18 UNF LH 33 14 9 24 16.650 / 16.637 5 1116-600-463 3/8 NPT 44 112 M16 x 1.5 LH 9 17.994 / 17.989 5 9 30 11 24 1116-610-463 G 3/8 112 9 M16 x 1.5 LH 11 9 17.993 / 17.988 5 44 30 24 1116-090-059 3/8 NPT 44 105 9 5/8-18 UNF LH 33 14 9 24 16.649 / 16.644 5 1116-090-463 3/8 NPT 102 9 M16 x 1.5 LH 9 5 44 30 11 24 17.993 / 17.988 1116-516-463* G 3/8 44 102 9 M16 x 1.5 LH 29 11 9 24 17.993 / 17.988 5 1116-555-463 44 M16 x 1.5 LH 9 G 3/8 102 9 29 11 24 17.993 / 17.988 5

M16 x 1.5 LH

30

11

9

24

17.993 / 17.988

G 3/8

9

44

102

For further information please contact Deublin.

1116-987-463**

5

^{*} Also allowed for compressed air and defined dry run cycles with reduced operating data.

^{**} Also allowed for operation with hydraulic, compressed air and defined dry run cycles with reduced operating data. Please see page 21 multi-media application.

^{***} For selection of unions with \(\frac{1}{4} \) connection please contact Deublin engineering for operating data.



Media Water-based Coolant

MQL (oil mist) up to 10 bar (145 psi)

Filtration ISO 4406:2017 Class 17/15/12, max. 60 micron

Max. Speed 24,000 min⁻¹ 24,000 rpm

Max. Pressure see graph/table

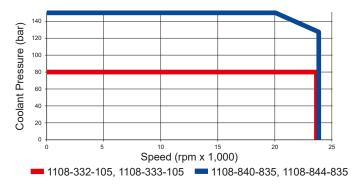
 Max. Flow
 24.3 l/min
 6.4 gpm

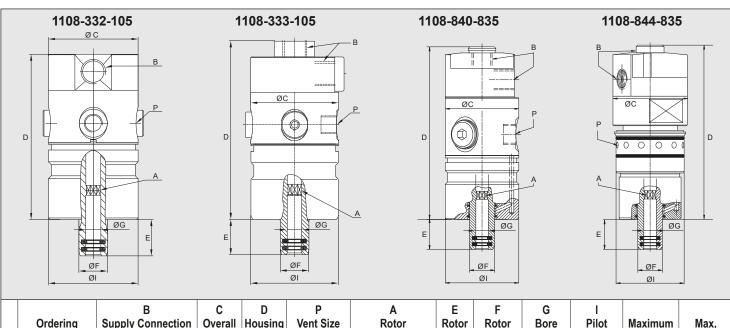
 Max. Temperature
 71 °C
 160 °F

DEUBLIN

1108 Series "Closed Seal" Bore-Mounted Rotary Unions for Coolant Service

- · Single passage for coolant or MQL
- Dry-running cycles and compressed air applications under rotation possible depending on the model (see *)
- Closed seals
- · Accepts up to 19 mm of draw bar movement
- · Full-flow design has no obstructions to trap swarf or debris
- · Labyrinth system and large vents to protect ball bearing
- Balanced mechanical seals made from silicon carbide for long life even under difficult operating conditions
- · Stainless steel housing and rotor
- · Anodized aluminum end cap





Ordering Number	Supply Connection	Overall Diameter	Housing Length	Vent Size Ø	Rotor Connection	Rotor Length	Rotor Overall Diameter	Bore Diameter	Pilot Diameter	Maximum Speed (rpm)	Max, Pressure (bar)
1108-332-105*	G 1/4 Radial	48	88.5	G 1/8 (4x90°)	Octagon 7.4 D10	19.5	15.4	8.1 F9	48 h7	24,000	80
1108-333-105*	G 1/4 Axial & Radial	48	98	G 1/8 (4x90°)	Octagon 7.4 D10	19.5	15.4	8.1 F9	48 h7	24,000	80
1108-840-835	G 1/4 Axial & Radial	48	112	G ½ (3x120°)	Octagon 7.4 D10	19.5	15.9	8.1 F9	48 g6	24,000	150
1108-844-835	G ¹ / ₄ Axial & Radial	48	113	12 x Ø 4	Octagon 7.4 D10	19.5	15.9	8.1 F9	44.000 43.959	24,000	150

^{*} Also allowed for compressed air and defined dry run cycles with reduced operating data. For further information please contact Deublin.



1109 Series Pop-Off® Rotor-Mounted Rotary Unions for Coolant Service with unlimited Dry Running

- · Single passage for coolant or MQL
- Pop-Off® technology allows unlimited dry running without media pressure
- Full-flow design has no obstructions to trap swarf or debris
- Bearing-supported with threaded rotor for easy installation
- Labyrinth system and large vents to protect ball bearings
- Balanced mechanical seals made from silicon carbide for long life even under difficult operating conditions
- Aluminum housing, endcap anodized resists corrosion

Operating Data

Media Water-based Coolant

MQL (oil mist) up to 10 bar (145 psi)

Filtration ISO 4406:2017 Class 17/15/12, max. 60 micron

Max. Speed 20,000 min⁻¹ 20,000 rpm

Max. Pressure see chart

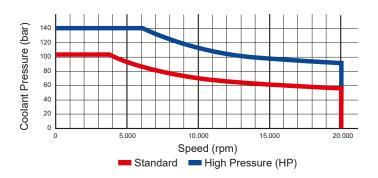
Max. Flow 82 I/min 21.6 gpm Standard

24.3 l/min 6.4 gpm High Pressure (HP)

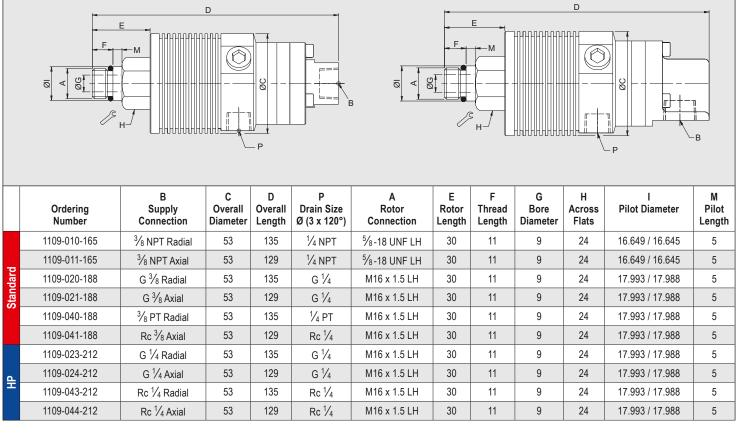
Axial Connection

Max. Temperature 71 °C 160 °F





Radial Connection





Media Water-based Coolant

MQL (oil mist) up to 10 bar (145 psi)

Filtration ISO 4406:2017 Class 17/15/12, max. 60 micron

Max. Speed see chart/table
Max. Pressure see chart/table

Max. Flow

1109-842-730 82 l/min 21.6 gpm 1109-710-717 82 l/min 21.6 gpm 1109-92x-930 24.3 l/min 6.4 gpm 1109-8x0-835 24.3 l/min 6.4 gpm Max. Temperature 71 °C 160 °F

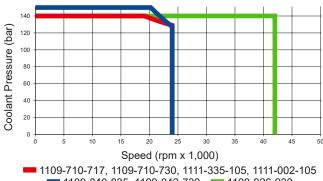


NO COMPRESSED AIR WITH ROTATION

DEUBLIN

1109 and 1111 Series Pop-Off® Bore-Mounted Rotary Unions for Coolant Service with unlimited Dry Running

- · Single passage for coolant or MQL
- Pop-Off® technology allows unlimited dry running without media pressure
- · Accepts up to 19 mm of axial drawbar movement
- · Full-flow design has no obstructions to trap swarf or debris
- · Bore-mounted design for easy installation
- Labyrinth system and large vents to protect ball bearings
- Balanced mechanical seals made from silicon carbide for long life even under difficult operating conditions
- · Housing and rotor of stainless steel
- · Anodized aluminum resist corrosion



ESSED AIR

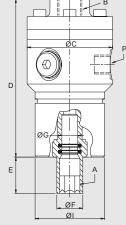
1109-710-717, 1109-710-730, 1111-335-105, 1111-002-105

■ 1109-840-835, 1109-842-730 ■ 1109-926-930

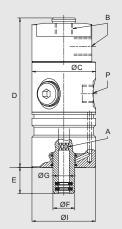
Radial Connection

Axial / Radial Connection

Axial Connection (1109-710-717 shown)







H	~~~										
Ordering Number	B Supply Connection	C Overall Diameter	D Housing Length	P Vent Size Ø (3 x 120°)	A Rotor Connection	E Rotor Length	F Rotor Overall Diameter	G Bore Diameter	I Pilot Diameter	Maximum Speed (rpm)	Max. Pressure (bar)
1111-002-105*	G 1/4 Radial	48	88.5	G 1/8 (4x90°)	Octagon 7.4 D10	19.5	15.4	8.1 F9	48 h7	24,000	140
1111-335-105*	G 1/4 Axial & Radial	48	98	G ½ (4x90°)	Octagon 7.4 D10	19.5	15.4	8.1 F9	48 h7	24,000	140
1109-710-717	G 3/8 Axial	59	109	G 1/4	Hexagon 12 D10	25.0	18.0	11 H7	48 g6	24,000	140
1109-710-730	G 3/8 Axial	59	97	G 1/4	Octagon 9.25 D10	19.5	20.0	10.1+0.06	48 g6	24,000	140
1109-840-835	G 1/4 Axial & Radial	48	112	G 1/4	Octagon 7.4 D10	19.5	15.9	8.1 F9	48 g6	24,000	150
1109-842-730	G 3/8 Axial & Radial	48	116	G 1/4	Octagon 9.25 D10	19.5	16.0	10 F9	48 g6	24,000	150
1109-926-930	G 1∕₄ Radial	48	93	G 1/4	Octagon 7.4 D10	19.5	15.4	8.1 F9	48 h7	42,000	140

^{*} Ultra-short (0.1 mm) pop-off stroke restricts drainage of residual coolant during tool change.



Media Water-based Coolant

MQL (oil mist) up to 10 bar (145 psi)

Air up to 10 bar (145 psi)

Filtration ISO 4406:2017 Class 17/15/12, max. 60 micron

Max. Speed 20,000 min⁻¹ 20,000 rpm

Max. Pressure see chart

Max. Flow 82 I/min 21.6 gpm Standard

24.3 l/min 6.4 gpm High Pressure (HP)

Axial Connection

Max. Temperature 71 °C 160 °F

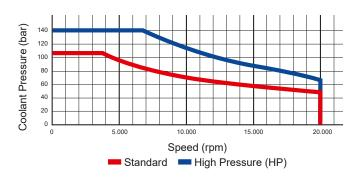


DEUBLIN

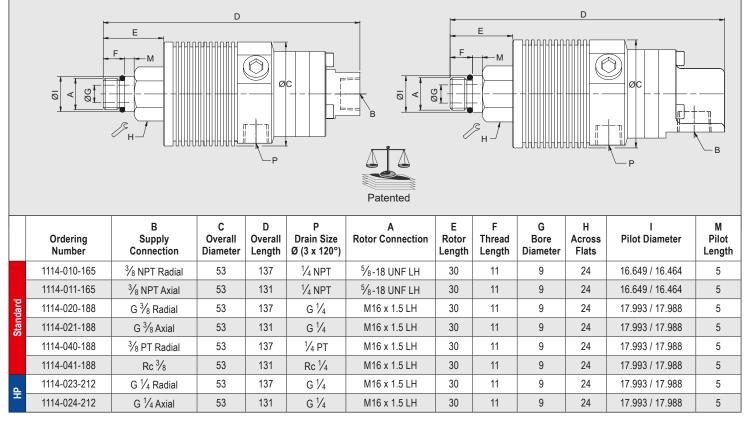
1114 Series AutoSense®

Rotor-Mounted Rotary Unions for Coolant and Air Service and unlimited Dry Running

- · Single passage for both coolant and dry air
- Patented AutoSense® technology automatically changes between closed seals and controlled leakage operation in response to the kind of media
- · Threaded rotor for easy installation
- Full-flow design has no obstructions to trap swarf or debris
- Labyrinth system and large vents to protect bearings
- Balanced mechanical seals made from silicon carbide for long life even under difficult operating conditions
- · Aluminum housing, endcap anodized resists corrosion



Radial Connection





Media Water-based Coolant

MQL (oil mist) up to 10 bar (145 psi)

Air up to 10 bar (145 psi)

Filtration ISO 4406:2017 Class 17/15/12, max. 60 micron

Max. Speed see chart/table Max. Pressure see chart/table

Max. Flow

1114-710-xxx 82 l/min 21.6 gpm 1114-842-730 82 l/min 21.6 gpm 1114-331-105 24.3 l/min 6.4 gpm 1114-92x-930 24.3 l/min 6.4 gpm Max. Temperature 71 °C 160 °F

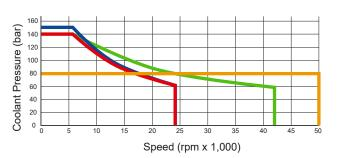


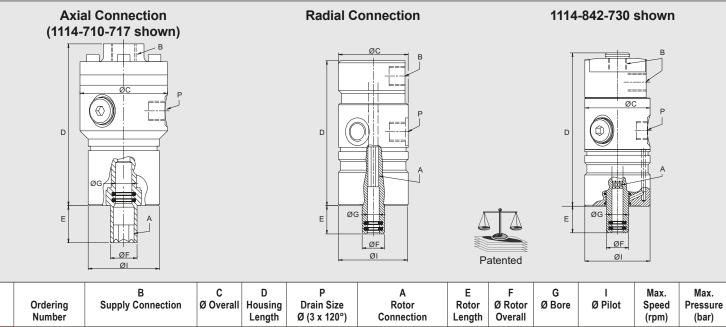
DEUBLIN

1114 Series AutoSense® Bore-Mounted Rotary Unions for Coolant and

Air Service and unlimited Dry Running

- · Single passage for both coolant and dry air
- Patented AutoSense® technology automatically changes between closed seals and controlled leakage operation in response to the kind of media
- Bore-mounted design for easy installation
- · Accepts up to 19 mm of axial drawbar movement
- Labyrinth system and large vents to protect ball bearings
- · Full-flow design has no obstructions to trap swarf or debris
- Balanced mechanical seals made from silicon carbide for long life even under difficult operating conditions
- · Anodized aluminum and stainless steel parts resist corrosion





Ordering Number	B Supply Connection	C Ø Overall	D Housing Length	P Drain Size Ø (3 x 120°)	A Rotor Connection	E Rotor Length	F Ø Rotor Overall	G Ø Bore	I Ø Pilot	Max. Speed (rpm)	Max. Pressure (bar)
1114-331-105	G 1/4 Radial	48	88.5	G ½ (4x90°)	Octagon 7.4 D10	19.5	15.4	8.1 F9	48 h7	24,000	140
1114-335-105	G 1/4 Axial & Radial	48	98	G ½ (4x90°)	Octagon 7.4 D10	19.5	15.4	8.1 F9	48 h7	24,000	140
1114-710-717	G 3/8 Axial	59	111	G 1/4	Hexagon 12 D10	25.0	18.0	11 H7	48 g6	24,000	140
1114-842-730	G 3/8 Axial & Radial	48	120	G 1/4	Octagon 9.25 D10	19.5	16.0	10 F9	48 g6	24,000	150
1114-926-930	G 1/4 Radial	48	95	G 1/4	Octagon 7.4 D10	19.5	15.4	8.1 F9	48 h7	42,000	140
1114-927-930	G 1/4 Axial	48	95	G 1/4	Octagon 7.4 D10	19.5	15.4	8.1 F9	48 h7	42,000	140
1114-336-334	G ¹ ∕ ₈ Axial & Radial	32	93	RP ¹ / ₈ (5x72°)	Hexagon 4.5 D10	11.0	11.5	5.1 H10	32 h7	50,000	80



Media Water-based Coolant up to 140 bar (2,031 psi)

Cutting oil up to 140 bar (2,031 psi) MQL (oil mist) up to 10 bar (145 psi)

Air up to 10 bar (145 psi)

ISO 4406:2017 Class 17/15/12, max. 60 micron

 Max. Speed
 50,000 min⁻¹
 50,000 rpm

 Max. Flow
 82 l/min
 21.6 gpm

 Max. Temperature
 71 °C
 160 °F

Filtration

DEUBLIN

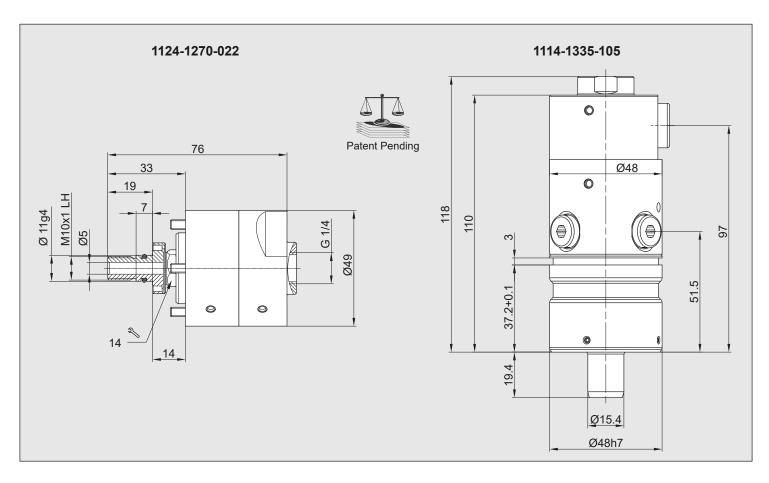
Rotary Union AutoSense Plus®

- · Single passage for "All-Media" application
- Patented AutoSense Plus® technology automatically changes between closed seals and controlled leakage operation in response to the kind of media und pressure
- Full-flow design has no obstructions to trap chips or debris
- Balanced mechanical seals made from silicon carbide for long life even under difficult operating conditions
- AutoSense Plus® technology can be integrated into bearingsupported and bearingless rotary unions

AutoSense Plus® is available in all Rotary Union versions

- · Rotor-mounted union, bearing supported
- · Bore-mounted union, bearing supported
- · Bearingless union







The Operating Data correspond to the respective basic models (see catalog pages 15 to 19 and table below)



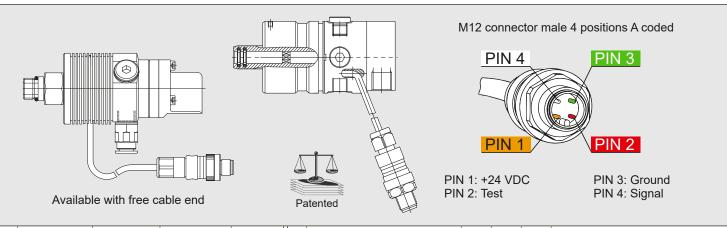
DEUBLIN

Rotary Union 1103 and 1113 series with SpindleShield®

- · Single passage
- For all union designs, bore-mounted, rotor-mounted, bearingless
- For all seal technologies, AutoSense®, Pop-Off®, Closed Seal
- Patented technology warns the machine of leakage due to excessive seal wear with test function and media detection
- · Wide operating voltage and temperature range
- Anodized aluminum housing resists corrosion
- · CE-certified
- Optional available is a SpindleShield® model with free cable end

Leak Sensor Features

- · Media detection water-based coolant
- Reverse polarity protection
- Output short circuit protection
- ESD protection
- Integrated leak sensor test function
- Less than 50 µA standby mode current
- · Fail safe design



	Ordering number Seal technolog		Basic model dimensions same as	see catalog page	
ъ	1103-020-188	Pop-Off®	1109-020-188	15	
Rotor-mounted	1103-021-188	Pop-Off®	1109-021-188	15	
otor-m	1103-420-188	AutoSense®	1114-020-188	17	
~	1103-421-188	AutoSense®	1114-021-188	17	
	1103-335-105	Pop-Off®	1111-335-105	16	
nted	1103-435-105	AutoSense®	1114-335-105	18	
Bore-mounted	1113-333-105	Closed Seal	1108-333-105	14	
Bore	1103-442-730	AutoSense®	1114-842-730	18	
	1103-342-730	Pop-Off®	1109-842-730	16	

	Parameter	Min	Max	Unit	Notes
	Operating voltage	15	28	V	direct current (DC)
pheor	Operating temperature		85	°C	
5 ا	ESD-protection on all 4 ports		±2	kV	Human body model (HBM)
ficatio	Maximum current		50	mA	At 28 V supply
Spaci	Maximum current Leakage test function		Yes		Short circuit to system ground test of leakage function
	Signal Pin 4, output voltage Vout		27.2	٧	Vout = Vin -0.8 V

Accessory Ordering Number

1103-WLSB (Wireless Leak Sensor Box)







1005/1101/1116 Series Rotary Unions for Multi-Media-Application

- Single passage for clamping, unclamping, lubricating, cooling and sensoring
- Special design closed seals for multi-media-applications and dry run cycles
- · All-purpose design; one model for various applications
- Full-flow design has no obstructions to trap swarf or debris
- · Rotor-mounted design for easy installation
- Labyrinth system and large vents to protect ball bearings
- · Anodized aluminum housing resists corrosion

Operating Data

Filtration ISO 4406:2017 Class 17/15/12, max. 60 micron

Max. Speed** 10,000 min⁻¹ 10,000 rpm

Max. Pressure

70 bar Hydraulic 1,015 psi Coolant 70 bar 1,015 psi Lubricant 70 bar 1,015 psi MQL 10 bar 145 psi Compressed Air 6 bar 87 psi defined dry run cycles Dry run

Max. Flow Coolant see table

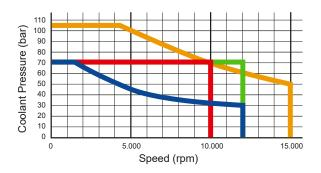
Max. Temperature 71 °C 160 °F

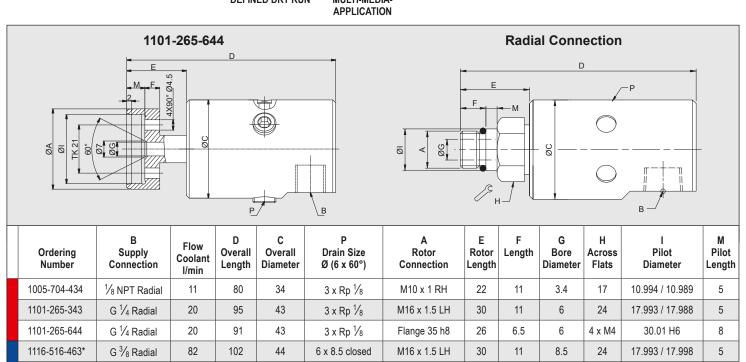
^{** 1116} series: max. 3,500 rpm for compressed air and hydraulic service











6 x 8.5

6 x 8.5

3 x Rc 1/8

3 x Rc 1/8

M16 x 1.5 LH

M16 x 1.5 LH

M16 x 1.5 LH

M12 x 1.25 LH

30

30

11

11

11

9

8.5

6

24

24

24

17.993 / 17.998

17.993 / 17.998

17.993 / 17.988

13.994 / 13.989

G 3/8 Axial

G 3/8 Radial

Rc 3/8

Rc 3/8

82

82

24.3

24.3

112

102

110

110

44

44

43

1116-063-463*

1116-987-463

1101-202-651*

1101-202-664*

5

5

5

^{*} Not allowed for operation with hydraulic.



Rotary Unions Flange Design Bore-Mounted for Various Media

- · Single passage available with all sealing technologies
- Accepts up to 19 mm of drawbar movement
- Full-flow design has no obstructions to trap swarf or debris
- Labyrinth system and large vents to protect ball bearings
- Balanced mechanical seals made from silicon carbide for long life even under difficult operating conditions
- · Anodized end cap and stainless steel housing and rotor resist corrosion
- Dry run capability depending on sealing technology and materials possible

Operating Data

Sealing Technology (depending on model)

(depending on model)

Max. Speed

AutoSense®, Closed Seal, Pop-Off®

Coolant - water based;

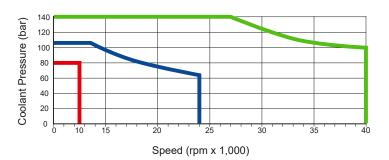
Cutting Oil

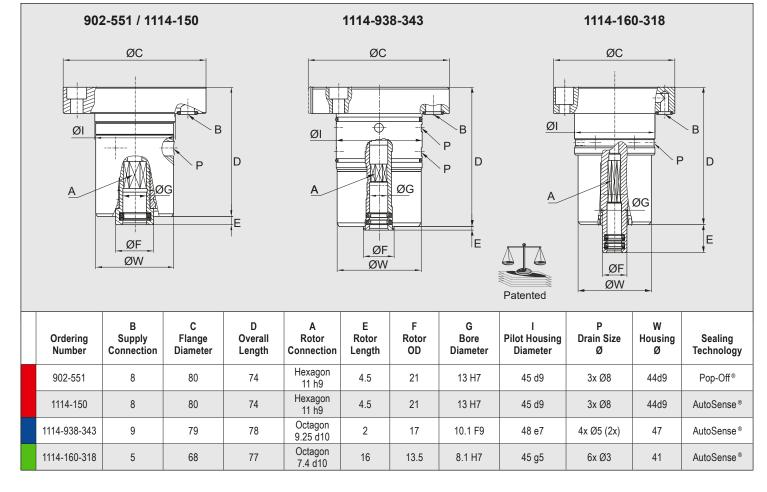
Compressed Air up to 10 bar, up to 145 psi

MQL (oil mist) up to 10 bar, up to 145 psi

see chart









1117 Series Bearingless "Closed Seal" Rotary Unions for Continuous Coolant Service

- · Single passage for coolant or MQL
- Closed seals for transfer line and similar applications
- Full-flow design has no obstructions to trap swarf or debris
- Balanced mechanical seals made from silicon carbide for long life even under difficult operating conditions
- · Compact size can be adapted for custom installations
- Anodized aluminum housing resists corrosion

Operating Data

Media Water-based Coolant

MQL (oil mist) up to 10 bar (145 psi)

Filtration ISO 4406:2017 Class 17/15/12, max. 60 micron

Max. Speed see chart
Max. Pressure see chart

Max. Flow 82 I/min 21.6 gpm Standard

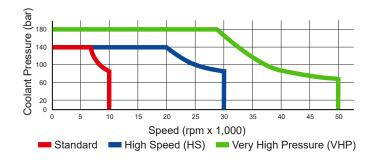
24.3 l/min 6.4 gpm High Speed (HS)

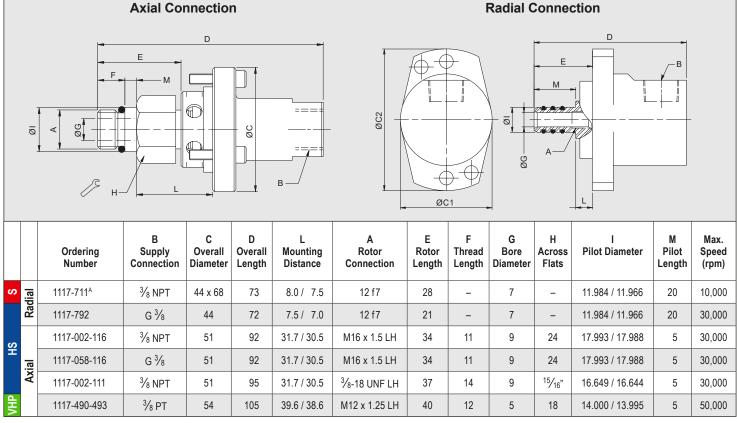
Very High Pressure

(VHP)

Max. Temperature 71 °C 160 °F









1121 Series Bearingless Pop-Off® "Micro Stroke" Rotary Unions for Coolant Service with unlimited Dry Running

- · Single passage for coolant or MQL
- Pop-Off® technology allows unlimited dry running without media pressure
- Ültra-short 0.1 mm pop-off stroke restricts drainage of residual coolant during tool change
- Full-flow design has no obstructions to trap swarf or debris
- Balanced mechanical seals made from silicon carbide for long life even under difficult operating conditions
- Anodized aluminum housing resists corrosion

Operating Data

Media Water-based Coolant

MQL (oil mist) up to 10 bar (145 psi)

Filtration ISO 4406:2017 Class 17/15/12, max. 60 micron

Max. Speed 40,000 min⁻¹ 40,000 rpm Standard

50,000 min⁻¹ 50,000 rpm High Speed (HS) /

Very High Pressure (VHP)

 Max. Pressure
 210 bar
 3,045 psi

 Max. Flow
 24.3 l/min
 6.4 gpm

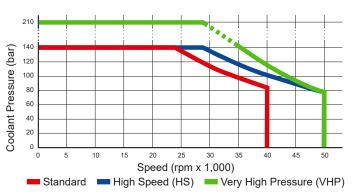
 1121-330-327
 38.7 l/min
 10.2 gpm

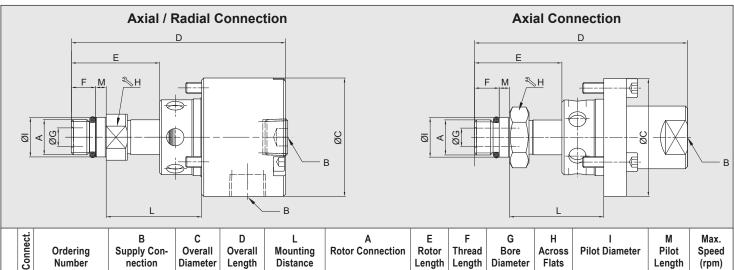
 1121-330-345
 82 l/min
 21.6 gpm

 Max. Temperature
 71 °C
 160 °F

n NO COMPRE

NO COMPRESSED AIR WITH ROTATION





	Connect.	Ordering Number	B Supply Con- nection	C Overall Diameter	D Overall Length	L Mounting Distance	A Rotor Connection	E Rotor Length	F Thread Length	G Bore Diameter	H Across Flats	I Pilot Diameter	M Pilot Length	Max. Speed (rpm)
	_	1121-300-345	3∕ ₈ PT	54	97	44.0 / 43.0	M16 x 1.5 LH	40	11	9	21	17.993 / 17.988	5	40,000
	Radial	1121-330-327	3∕ ₈ PT	54	94	39.6 / 38.6	M12 x 1.25 LH	37	12	6	18	14.000 / 13.995	5	40,000
	"	1121-330-345	3/8 PT	54	97	44.0 / 43.0	M16 x 1.5 LH	40	11	9	21	17.993 / 17.988	5	40,000
ard	A/R	1121-300-327	Rc ³ / ₈ Axial & Radial	54	94	39.6 / 38.6	M12 x 1.25 LH	37	12	6	18	14.000 / 13.995	5	40,000
Standard	Ā	1121-380-345	G 3/8 Radial 1/4 PT Axial	54	102	44.0 / 43.0	M16 x 1.5 LH	40	11	9	21	17.993 / 17.988	5	40,000
	a	1121-205-201	M24 x 1.5 LH Outer Thread	35	98	54.0 / 50.5	M16 x 1.5 LH	37	11	9	21	17.993 / 17.988	5	40,000
	Axial	1121-400-327	3∕ ₈ PT	54	94	39.6 / 38.6	M12 x 1.25 LH	37	12	6	18	14.000 / 13.995	5	40,000
		1121-400-345	3∕8 PT	54	98	44.0 / 43.0	M16 x 1.5 LH	40	11	9	21	17.993 / 17.988	5	40,000
왚	Α̈́	1121-410-493	3/8 PT	54	105	39.6 / 38.6	M12 x 1.25 LH	40	12	5	18	14.000 / 13.995	5	50,000
VHP	Axial	1121-910-913	Ø5 Counter Bore	18	42	30.2 / 29.8	M5 RH	15	9	1.6	8	5.496 / 5.492	3	50,000



1124 Series Bearingless AutoSense® Rotary Union for Coolant and Compressed Air, with unlimited Dry Running

- · Single passage for coolant and compressed air
- Patented AutoSense® technology, changes automatically between closed seals and controlled leakage, depending on media
- · Full-flow design has no obstructions to trap swarf or debris
- Balanced mechanical seals made from silicon carbide for long life even under difficult operating conditions
- Anodized aluminum housing, resists corrosion
- · Available with threaded rotor only

Operating Data

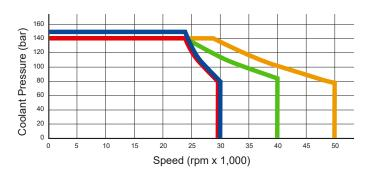
Media Water-based Coolant

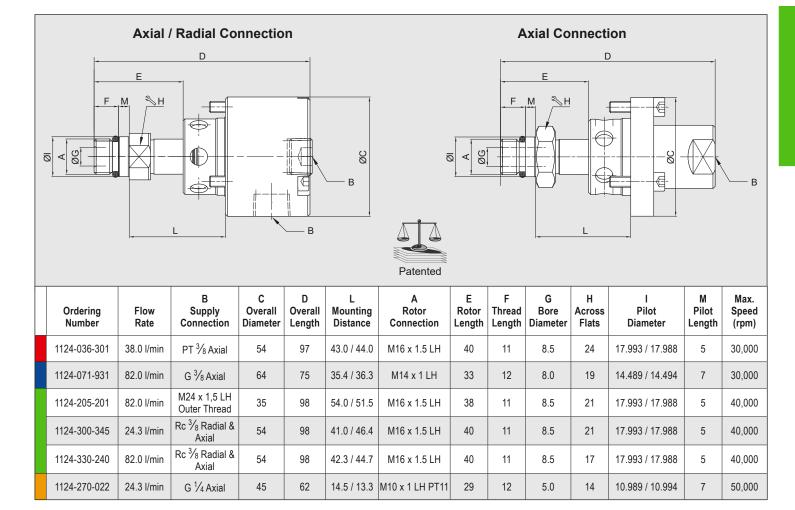
MQL (oil mist) up to 10 bar (145 psi)

Filtration ISO 4406:2017 Class 17/15/12, max. 60 micron

Max. Speed see graphic/table
Max. Pressure see graphic/table
Max. Flow Coolant see table
Max. Temperature 71 °C 160 °F









Media Water-based Coolant

MQL (oil mist) up to 10 bar (145 psi)

Air up to 10 bar (145 psi)

Filtration ISO 4406:2017 Class 17/15/12, max. 60 micron

 Max. Speed
 50,000 min⁻¹
 50,000 rpm

 Max. Pressure
 140 bar
 2,031 psi

 Max. Flow
 24.3 l/min
 6.4 gpm

 Max. Temperature
 71 °C
 160 °F



DEUBLIN

1154 Series Bearingless AutoSense® "Long Stroke" Rotary Unions for Coolant and Air Service, with unlimited Dry Running

- · Single passage for coolant or MQL
- Patented AutoSense® technology automatically changes between closed seals and controlled leakage operation in response to the kind of media
- Stator with long stroke to track draw bar movement even when the union is mounted on the clamping device
- Full-flow design has no obstructions to trap swarf or debris
- Balanced mechanical seals made from silicon carbide for long life even under difficult operating conditions
- Anodized aluminum housing resists corrosion



			8	4	90			90				Patent	A led
	Ordering Number	B Supply Connection	C Overall Diameter	D Overall Length ^A	L Mounting Distance	A Rotor Connection	E Rotor Length	F Thread Length	G Bore Diameter	H Across Flats	l Pilot Diameter	M Pilot Length	Max. Speed (rpm)
	1154-002-109	16.4 Counterbore	31	63	37.0 / 30.0	M12 x 1 RH	28	13	5	15	12.994 / 12.989	6	50,000
	1154-002-133	16.4 Counterbore	31	65	37.0 / 30.0	M16 x 1.5 LH	30	15	4	19	17.994 / 17.989	6	50,000
ction	1154-002-140	16.4 Counterbore	31	63	37.0 / 30.0	M12 x 1.25 LH	28	13	5	15	12.994 / 12.989	6	50,000
Connection	1154-003-107	20 Counterbore	39	71	40.0 / 33.0	M12 x 1.25 LH	36	13	5	15	12.994 / 12.989	6	50,000
Axial	1154-003-137	20 Counterbore	38.5	62	31.0 / 25.0	M12 x 1.25 LH	27	13	5	15	12.994 / 12.989	6	50,000
	1154-003-163	20 Counterbore	39	62	32.0 / 25.0	M16 x 1.5 LH	27	12	5	19	17.994 / 17.989	6	50,000
	1154-003-327	20 Counterbore	39	56	31.0 / 25.0	M12 x 1.25 LH	27	13	5	15	14.000 / 13.995	6	50,000
lote	A: Overall Length	(D) is at maximum Mount	ting Distance	e (L).									

Note A: Overall Length (D) is at maximum Mounting Distance (L).



Media Water-based Coolant

MQL (oil mist)

Air up to 10 bar (145 psi)

Filtration ISO 4406:2017 Class 17/15/12, max. 60 micron

 Max. Speed
 50,000 min⁻¹
 50,000 rpm

 Max. Pressure
 210 bar
 3,045 psi

Max. Flow 33 l/min (6 mm bore) 8.7 gpm (6 mm bore)

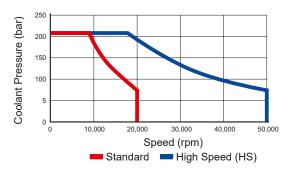
Max. Temperature 71 °C 160 °F

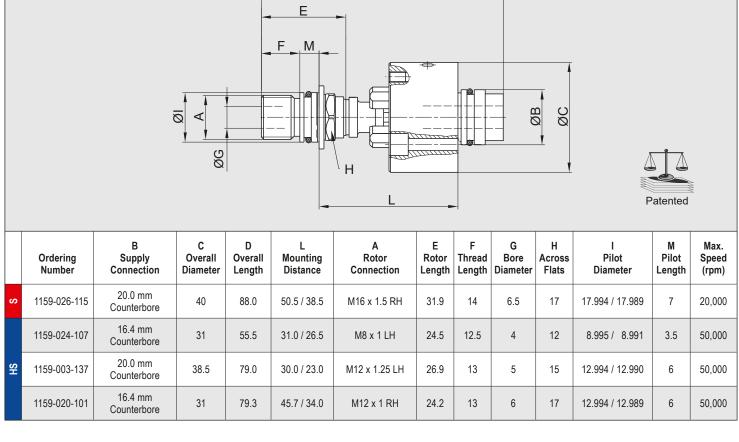


DEUBLIN

1159 Series Bearingless AutoSense® "Long Stroke" Rotary Unions for Coolant and Air Service with CoolControl® Technology

- · Single passage for all media
- Patented AutoSense technology automatically changes between closed seals and controlled leakage operation in response to type of media
- Non-rotating element has "stroke" (axial movement) of up to 13.5 mm, to track drawbar movement even when the union is mounted on the clamping device
- CoolControl technology utilizes an air pilot to hold seals closed during axial drawbar movements, thus mimimizing coolant leakage during tool change cycles
- Full flow design has no obstructions to trap chips or debris
- · Balanced mechanical seals made from silicon carbide



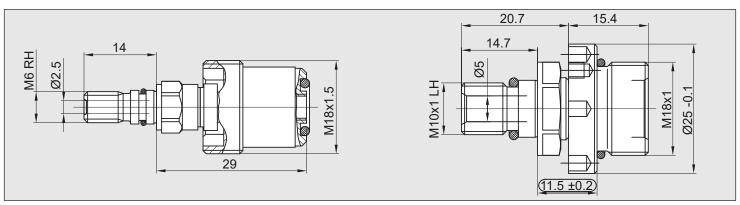


D



Bearingless Rotary Union Cartridge Design Compact Bearingless Rotary Union for smallest installation space

- · Single passage available with almost all sealing technologies
- Design with additional functions: e.g. "long stroke" stator with hub to allow drawbar movement even when rotary union is mounted onto the clamping unit
- Full-flow design has no obstructions to trap swarf or debris
- Balanced mechanical seals made from silicon carbide / carbon graphite for limited dry run for long life
- Anodized aluminum housing resists corrosion
- Dry run capability depending on sealing technology and materials



Operating Data / 1121-251-434

Media (depending on model)

Water-based Coolant,

Sealing Technology

Cuttina Oil Pop-Off®

Seals SIC/SIC

ISO 4406:2017 Class 17/15/12, max. 60 micron Filtration

150,000 min⁻¹ 150,000 rpm Max. Speed Max. Pressure 180 bar 2,707 psi Max. Flow 7.4 l/min 2 gpm

Operating Data / 1124-259-260

Media (depending Water-based Coolant,

Compressed Air up to 10 bar, up to 145 psi on model)

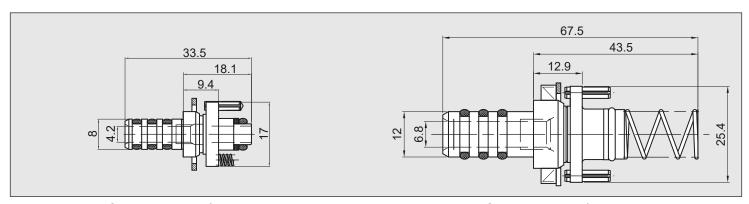
Sealing Technology AutoSense®

Seals SIC/SIC

ISO 4406:2017 Class 17/15/12, max. 60 micron Filtration

30.000 min⁻¹ Max. Speed 30.000 rpm Max. Pressure 140 bar / 10 bar 2,031 psi / 145 psi

Max. Flow 7.4 I/min 2 gpm



Operating Data / 993-880

Media (depending on model) Sealing Technology Water-based Coolant, Cutting Oil, Compressed Air up to 6 bar Closed Seal - Limited Dry Run

Seals CG/SIC

ISO 4406:2017 Class 17/15/12, max. 60 micron Filtration

Max. Speed 15,000 min⁻¹ 15,000 rpm Max. Pressure 80 bar / 6 bar 1,160.3 psi / 87 psi

Max. Flow 9.4 I/min 2.5 gpm

Operating Data / 9012-810

Media (depending

on model)

Sealing Technology

Coolant Closed Seal

Seals SIC/SIC

ISO 4406:2017 Class 17/15/12, max. 60 micron Filtration

15,000 min⁻¹ 15,000 rpm Max. Speed Max. Pressure 110 bar 1,595.42 psi Max. Flow 49.8 I/min 13.2 gpm



2620 Series 2-Passage Rotary Unions for Various Media

- Two independent passages for applications such as clamping and unclamping, work piece sensing, and cooling
- Balanced mechanical seals for each passage provide long life and reduced torque even at maximum pressure

2620-XXX-157

- · Closed seals provide continuous containment of media
- · Labyrinth protection for ball bearings

2620-XXX-940

Operating Data

2620-XXX-252

Media see chart

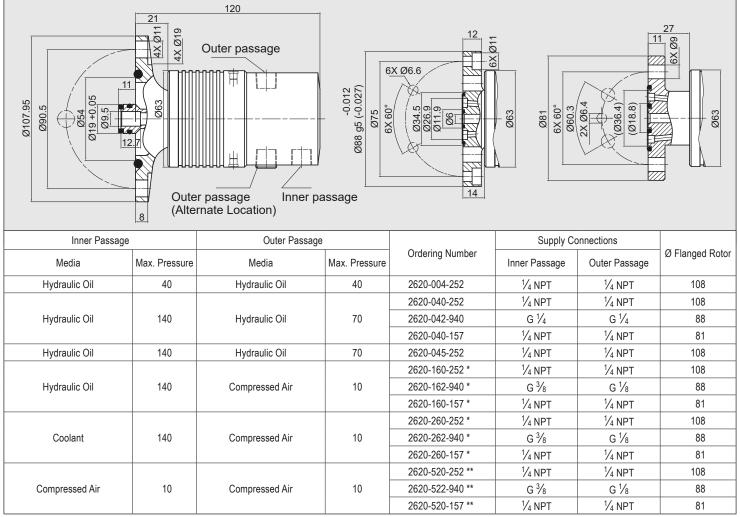
Filtration ISO 4406:2017 Class 17/15/12, max. 60 micron

Max. Speed 12,000 min⁻¹ 12,000 rpm

Max. Pressure see table

Max. Flow 69 l/min 18.2 gpm (per passage)

Max. Temperature 71 °C 160 °F



^{*} Compressed air seals may be lubricated through oil cup or by using oiled compressed air.

^{**} Limited to 7,000 rpm compressed air seals may be lubricated through oil cup or by using oiled compressed air.



Media see table

Filtration ISO 4406:2017 Class 17/15/12, max.

60 micron

Max. Speed 10,000 min⁻¹ 10,000 rpm

Max. Pressure

Coolant or Oil 140 bar 2,031 psi Air 10 bar 145 psi

Max. Flow per passage

 Serie 2630
 39 l/min
 10.2 gpm

 Serie 2640
 17 l/min
 4.5 gpm

 Serie 2650
 17 l/min
 4.5 gpm

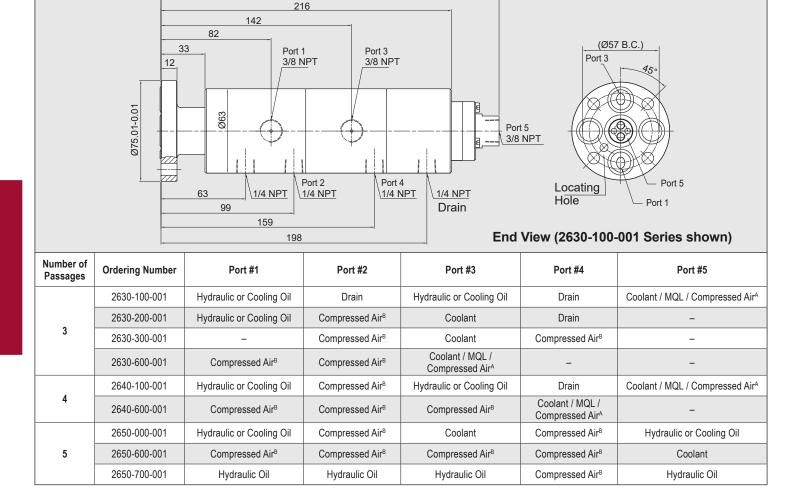
 Max. Temperature
 71 °C
 160 °F

DEUBLIN

2630/2640/2650 Series 3 to 5-Passage Rotary Unions for Various Media

- Three, four or five independent passages for applications such as clamping and unclamping, work piece or tool sensing, and spindle cooling
- Balanced mechanical seals in all passages for low torque and long life even with high speeds and pressures
- · Closed seals provide continuous containment of media
- · No external lubrication of air seals is required
- · Labyrinth protection for ball bearings





Note A: This passage operates with AutoSense® technology. With dry air, it operates with controlled leakage, with MQL and coolant, it operates with closed seals.

252

Note B: This passage operates with closed seals, appropriate for tool or work piece sensing applications.



Media Hydraulic Oil

Cooling Oil

Air up to 10 bar (145 psi)

Coolant

Filtration ISO 4406:2017 Class 17/15/12, max.

60 micron

Max. Speed see table

Max. Pressure

 Coolant or Oil
 140 bar
 2,031 psi

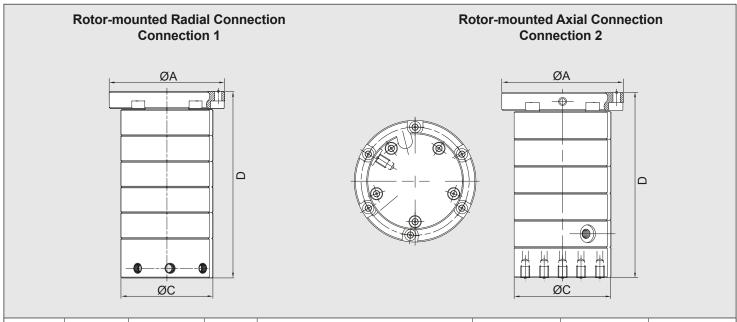
 Air
 10 bar
 145 psi

 Max. Temperature
 71 °C
 160 °F

DEUBLIN

260x Series Multi-Channel High Speed Unions (1000+ RPM) for DDRT* Applications Requiring Various Media

- 3-8 Passages for Various Media
- Applications include clamping and unclamping, work piece or tool sensing, air cleaning, and spindle cooling
- Minimized axial length
- No external lubrication required for air seals
- Balanced mechanical seals in all passages for low torque and long life even with high speeds and pressures
- Closed seals provide continuous containment of media with no by-pass leakage
- Dual precision ball bearings for smooth operation
- * Direct Drive Rotary Table



Number of Passages	Connection	Ordering Number	Max. Speed	Media Channels	D Overall Length	C Housing Diameter	A Flange Diameter
3	1	2603-140-108	7,000	2x Oil, 1x Air	140	63	108
3	1	2603-141-108	3,000	3x Air	140	63	108
3	1	2603-145-108	7,000	2x Oil, 1x Air	140	68	108
4	2	2604-102-108	3,000	3x Oil, 1x Air	164.5	86	108
6	1	2606-075-102	2,500	2x Cooling Oil, 2x Hydraulic Oil, 2x Air	163	75	75
6	1	2606-250-101	1,500	4x Oil, 2x Cooling Oil or Coolant	212	86	100
8	1	2608-200-103	1,500	3x Oil, 3x Air, 2x Cooling Oil	258	115	158



Max. Speed see table

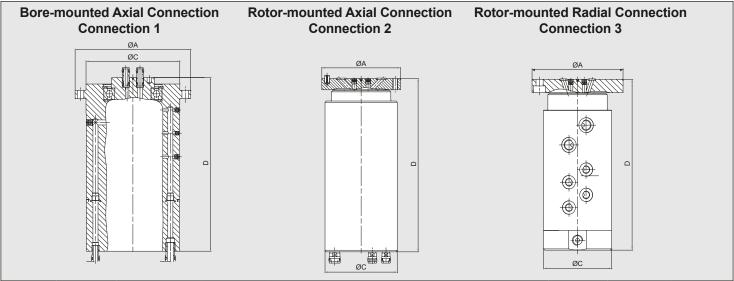
Max. Pressure

up to 200 bar 2,900 psi Hydraulic Cooling Water up to 6 bar 87 psi Coolant up to 140 bar 2,030 psi Air, MQL up to 10 bar 145 psi up to 0.07 bar absolute 1.015 psi Vacuum 71 °C Max. Temperature 160°F

DEUBLIN

Hybrid-Multi-Passage Rotary Unions up to 10-Passages for various Media

- Independent channels for various applications, e.g. clamping/ unclamping, tool clamping, cooling and work piece sensoring
- Combination of various sealing technologies for compact design, high pressures for hydraulic and coolant applications and high flow
- Special balanced sealing technologies for low temperatures and long life
- Various installation options for easy and fast installation through media plug-and-socket connection (Deublin tubes)



Passages	Connection	Ordering Number	Max. Speed [rpm]	Media	D Overall Length	C Overall Diameter	A Ø Flange
3	1	SP0561	250	2x Hydraulic, 1x Compressed Air	239	128	159
4	2	SP0653	1,200	4x Compressed Air when stationary	157	90	98 f7
4	2	SP0653	1,200	4x Compressed Air when stationary	157	90	98 g7
5	2	SP0664	2,500	3x Hydraulic, 2x Compressed Air	245	110	132 g7
5	3	SP0930	6,000	3x Hydraulic, 2x Compressed Air	189	88	58
6	2	SP0501	600	3x Hydraulic, 3x Compressed Air when stationary	205	90	98 f7
6	1	SP0668	5,000	2x Hydraulic, 2x Cooling Water, 1x Air, 1x Coolant	347	89	86 f7
6	3	2507G-F132M	500	4x Hydraulic, 2x Compressed Air	238	110	132 g6
7	1	SP0856	20	4x Hydraulic, 2x Compressed Air, 1x Vacuum	239	128	159
7	1	2507Z-Q059M	500	2x Hydraulic, 3x Compressed Air, 2x Vacuum	239	128	159
10	1	SP0721	20	8x Hydraulic, 2x Compressed Air	239	128	159
10	3	2510G-F132M	800	4x Hydraulic, 5x Compressed Air when stationary, 1x Compressed Air	287	110	132 g6



Features axial cable outlet on the housing

Electrical Channels up to 99

Max. Current Signal 5 A; Power 60 A

Data Commun. Speed 100 Mbps Conductor Ring gold coated

Brushes Monofilament (≤25 A); Graphite (>25 A)

 Central Bore
 only SRC-40

 Protection Class
 IP 55 – max IP 67

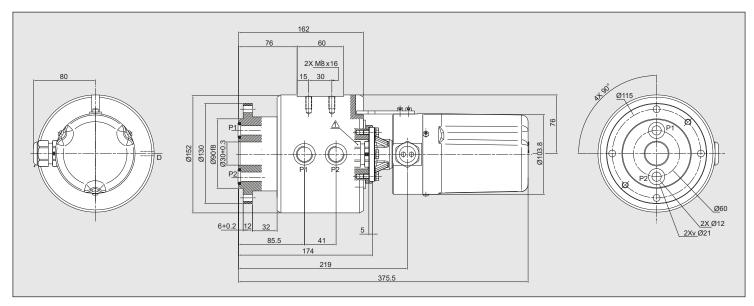
 Max. Speed
 250 min⁻¹ / 250 rpm


Nominal Voltage Voltage 880 V AC/DC; Signal 190 V DC

DEUBLIN

Slip Ring Series SRC

- For automation of process flow for work piece infeed, positioning, chipping, in milling heads and round tables up to 360° rotation
- · Wide range for the transmission of data, signal and power
- Conductor Rings: Gold coated, pure copper inside, manufactured with high precision, no oxidation, very low contact friction
- Application of precious metal only where it is necessary
- · Coating optimized in type, class and hardness
- Monofilament Technology: Low contact resistance, low abrasion; for signal and data transmission also for current up to 25 A
- Polyfilament Technology: Very low contact resistance; for the transmission of signal and high data rate
- Graphite composite brushes: Longer life, high speed; for high current from 30 A to over 100 A; speed up to 250 rpm





CMB Combo

Features consists of MPSS Rotary Union and Slip Ring

SRC / SRD series

Media passages 1 - 2 - 4 - 6 - 8

Passage dimension Ø 6 - Ø 10 - Ø 12 mm

Fluids depending on the design: air, vacuum or

hydraulics,

water on request (reduced service life)

Speed for slow speeds

Central bore 30 mm for wire/cables
Drainage between the channels

Flange Connection yes

for SRG SRD at the back



Features radial cable outlet on the housing

Electrical Channels up to 32

Max. Current Signal 5 A; Power 60 A

Data Commun. Speed 100 Mbps Conductor Ring gold coated

Brushes Monofilament (≤25 A); Graphite (>25 A)

 Central Bore
 only SRD-40

 Protection Class
 IP 55 - max IP 67

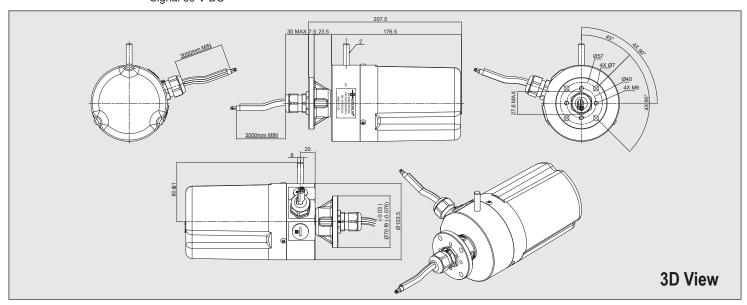
 Max. Speed
 250 min⁻¹ / 250 rpm

 Nominal Voltage
 Voltage 640 V AC/DC; Signal 30 V DC

DEUBLIN

Slip Ring Series SRD

- For automation of process flow for work piece infeed, positioning, chipping, in milling heads and round tables up to 360° rotation
- · Wide range for the transmission of data, signal and power
- Conductor Rings: Gold coated, pure copper inside, manufactured with high precision, no oxidation, very low contact friction
- · Application of precious metal only where it is necessary;
- · Coating optimized in type, class and hardness
- Monofilament Technology: Low contact resistance, low abrasion; for signal and data transmission also for current up to 25 A
- Polyfilament Technology: Very low contact resistance; for the transmission of signal and high data rate
- Graphite composite brushes: Longer life, high speed; for high current from 30 A to over 100 A; speed up to 250 rpm





CMB Combo

Features consists of MPSS Rotary Union and Slip Ring

SRC / SRD series

Media passages 1 - 2 - 4 - 6 - 8

Passage dimension Ø 6 - Ø 10 - Ø 12 mm

Fluids depending on the design: air, vacuum or

hydraulics,

water on request (reduced service life)

Speed for slow speeds

Central bore 30 mm for wire/cables
Drainage between the channels

Flange Connection yes

for SRG SRD at the back

Important Information

A Deublin Rotary Union is a precision-made piece of equipment and must be handled accordingly. Sealing between the rotating device – rotor – and the static device – stator – is mainly accomplished via floating seals. Improper use could result in premature leakage or failure.

Although Deublin Rotary Unions are of the highest quality and precision they are, by their very nature, a "wear and tear" product. It's important that they should be inspected periodically. Moreover, when seals wear out, the Rotary Union must be replaced or serviced to avoid subsequent leakage. Once a union begins to leak, it is paramount that the union be serviced immediately. Never work with leaking unions!

Deublin Rotary Unions must never be used for applications other than those specified in the catalog. It is strictly prohibited to use Deublin Rotary Unions with hydrocarbons or other flammable media as leakage may result in a fire or explosion. The use of our product on exotic or corrosive media is strictly prohibited without our prior approval. For applications other than those stated in the catalog, Deublin Engineering Department should be contacted for proper instructions. These instructions are provided by Deublin as general guidelines and do not contain exhaustive information about the installation, use or maintenance of unions. Operating instructions and installation manuals are available for Deublin products. Buyers and users of Deublin Rotary Unions should be certain that they have reviewed all of Deublin's product information. The operating and installation instructions must be strictly followed when installing Deublin Rotary Unions.

Factory Testing

All Deublin Rotary Unions are factory-tested under pressure prior to shipment. This thorough check ensures that each single Deublin Union is completely operational when you receive it and can – in most cases – be installed with no further consideration.

Warranty

The buyer's warranty rights assume that the product shipped be inspected upon receipt and all defects reported to Deublin in writing immediately or for no longer than a period of 2 weeks. Hidden defects must be reported to Deublin in writing immediately upon detection. The warranty is void when the Deublin Rotary Union is tampered with or misused in any way. Otherwise, our General Terms of Sale and Delivery are valid. It cannot be emphasised enough that all dynamic seal components are wear parts.

Deublin will not be held liable for damage resulting from improper use, incorrect warehousing, incorrect transport, faulty assembly, faulty operation, insufficient maintenance, incorrect handling, improper installation by the customer, the use of inappropriate accessories or spare parts and natural abrasion. Please request our General Terms of Sale and Delivery.

Lubrication and Maintenance

Depending on the Deublin product series and the operating parameters all Deublin Rotary Unions are either lubricated for life or have to be relubricated or serviced according to specially defined intervals. Please follow the respective operating instructions or the general "Relubrication Guide" for Deublin Rotary Unions.

Filtering

The service life of the seal is largely determined by filter quality and thus of vital importance for the proper operation of the Rotary Union. We recommend filtration of min. 60 µm. All installation and operating instructions must be carefully reviewed and strictly followed.

Service and Maintenance of Deublin Rotary Unions by Deublin

Use only Deublin spare parts for service of the Deublin Rotary Unions. Prior to service contact Deublin or any authorised Deublin representative. You can find a local Deublin representative at: www.deublin.com.

Most unions can be reconditioned in the field by use of Deublin Service Kits. Generally, we recommend having the Deublin Rotary Unions serviced by Deublin. Service is available at all Deublin factories. Factory rebuilt Rotary Unions carry a "New-Union-Warranty".

Tension-free Installation

When installing Rotary Unions, special attention has to be paid to a flexible and tension-free hose connection. For additional recommendation please refer to our installation instructions.

Warning

Deublin Rotary Unions should not be used to convey flammable media (flash point ≤ 140 °F or 60 °C) as leakage may result in explosions or fires. Deublin Rotary Unions should be used in accordance with standard safety guidelines for the media, and in a well-ventilated area. The use of our product on hazardous or corrosive media is strictly forbidden.

Since its founding in 1945 as a small, family-owned business, Deublin consistently has adhered to a policy of designing and building the best products of their kind in the world. The result of this policy has been continuous growth through the years, and for this we are grateful to our many loyal customers.

Today, Deublin is the world's largest manufacturer of Rotary Unions, with state-of-the-art factories, technical sales and service, and local stocking in 14 countries on four continents, as well as a worldwide distribution network operating in more than 60 countries. Our global organization and extensive catalog of field-tested products ensure a precise match between each customer's requirements and an engineered solution. Deublin has been part of the HOERBIGER Group since 2019 and forms the core of the Rotary Solutions division.

We cordially invite you to visit our modern manufacturing facilities in Waukegan, Illinois, USA; Mainz, Germany; Monteveglio, Italy; Dalian, China; and Sao Paulo, Brazil.



SERVICE AND STOCK ARE AVAILABLE THROUGHOUT THE WORLD

AMERICA

DEUBLIN USA

2050 Norman Drive

Waukegan, IL 60085-6747 U.S.A Phone: +1 847-689 8600 +1 847-689 8690 E-Mail: info-us@deublin.com

DEUBLIN Brazil

Av. Fagundes de Oliveira, 538 - A10 / A11 -Piraporinha

CEP: 09950-300 - Diadema - SP - Brasil

Phone: +55 11-2455 3245 +55 11-2455 2358 E-Mail: info-br@deublin.com

ASIA

DEUBLIN China

No. 2, 6th DD Street,

DD Port Dalian, 116620, China Phone: +86 411-8754 9678 +86 411-8754 9679 E-Mail: info-cn@deublin.com Room 15A07, Wangjiao Plaza

No. 175 East Yan'an Road, Huangpu District

Shanghai 200002

Phone: +86 21-5298 0791 Fax: +86 21-5298 0790 E-Mail: info-cn@deublin.com

DEUBLIN Asia Pacific

7 Temasek Boulevard #21-05

Suntec Tower One, Singapore 038987

Phone: +65 6259-92 25 +65 6259-97 23 E-Mail: info-sg@deublin.com

DEUBLIN Japan

2-13-1, Minamihanayashiki, Kawanishi City

Hyogo 666-0026, Japan Phone: +81 72-757 0099 +81 72-757 0120 E-Mail: info-jp@deublin.com 2-4-10-3F, Ryogoku, Sumida-ku Tokyo 130-0026, Japan

Phone: +81 35-625 0777 +81 35-625 0888 E-Mail: info-jp@deublin.com

4-1-13-201 Sakae

Ichinomiya, Aichi 491-0858, Japan Phone: +81 586-73 0222

+81 586-73 0223 E-Mail: info-jp@deublin.com

DEUBLIN Korea

Star Tower #1003, Sangdaewon-dong 223-25, Jungwon-gu, Seongnam-si, Gyeonggi-do, South Korea

Phone: +82 31-8018 5777 +82 31-8018 5780 E-Mail: info-kr@deublin.com

EUROPE

DEUBLIN Germanv

Florenz-Allee 1

55129 Mainz, Germany Phone: +49 6131-49980 E-Mail: info-de@deublin.com

DEUBLIN Italy Via Guido Rossa 9 - Loc. Monteveglio 40053 Comune di Valsamoggia (BO), Italy

Phone: +39 051-835611 +39 051-832091 E-Mail: info-it@deublin.com

DEUBLIN Austria

Lainzer Straße 35 1130 Wien, Austria Phone: +43 1-8768450 Fax: +43 1-876845030 E-Mail: info-at@deublin.com

DEUBLIN France

61 Bis, Avenue de l'Europe Z.A.C de la Malnoue 77184 Emerainville, France Phone: +33 1-64616161 +33 1-64616364 E-Mail: info-fr@deublin.com

DEUBLIN Poland

ul. Bierutowska 57-59 51-317 Wrocław, Poland Phone: +48 71-3528152 +48 71-3207306 E-Mail: info-pl@deublin.com

DEUBLIN Spain

C/ Lola Anglada, 20 08228 Les Fonts (Terrassa), Spain Phone: +34 93-221 1223 E-Mail: info-es@deublin.com

DEUBLIN United Kingdom

6 Sopwith Park, Royce Close, West Portway

Andover SP10 3TS, UK Phone: +44 1264-33 3355 +44 1264-33 3304 E-Mail: info-uk@deublin.com



www.deublin.com

