ST143 GB



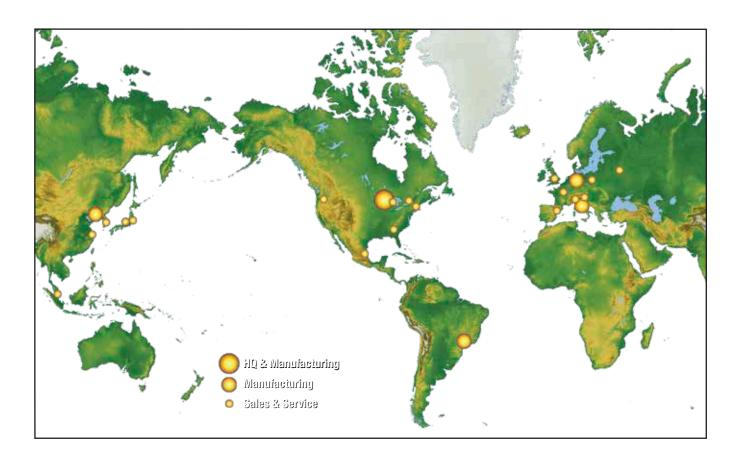


**Rotating Unions** 

**STEEL INDUSTRY** 

www.deublin.com

## **DEUBLIN KEEPS THE WORLD ROTATING**



Since 1945, *DEUBLIN* has grown from a small garage shop to the world's largest manufacturer of rotating unions. Today, *DEUBLIN*'s international headquarters is located in Waukegan, Illinois, with manufacturing facilities, sales offices and warehouses located in 17 countries on four continents.

Our worldwide distribution network allows end users all over the world to specify *DEUBLIN* unions when purchasing equipment made in another country. We're manufacturers ourselves, so we understand the importance of fast response time to keep your manufacturing process rolling. Wherever you're located, *DEUBLIN* has a stocking distributor nearby to meet your requirements—quickly.



# **UNIQUE REQUIREMENTS DEMAND CUSTOM UNIONS**

Rotating unions must accommodate a broad range of materials, viscosities, temperatures, pressures and speeds. That's why the *DEUBLIN* product line offers over 500 standard unions, over 3,000 separate models.

Even this extensive line cannot meet all the specialized needs required by our customers. That's why we manufacture an evergrowing line of custom unions to meet individual manufacturers' particular requirements. In many instances, we can adapt or convert an existing union and offer a cost-effective solution to meet your exact specifications.



# **ROTATING UNIONS FOR STEEL INDUSTRY**

DEUBLIN has been the world's largest manufacturer of rotating unions for the general industry for over 65 years and specialty unions for the continuous casting industry for over 45 years. DEUBLIN has worked closely with designers and users of continuous casting equipment and as a result, has developed a number of solutions to the unique requirements of continuous casting applications.

Rotating unions are used to transmit cooling water in and out of the rolls of caster segments and, therefore, are critical components of every continuous casting machine (CCM). Rotating union performance can often make the difference between a productive operation or a casting operation with frequent downtime, maintenance, and repair.

A rotating union is composed of 3 parts—a housing that turns with the caster roll, a stationary hollow sleeve that connects the water supply and return and a balanced mechanical seal that acts as a leak-proof rotating connection. The critical component is the mechanical seal.

DEUBLIN unions have **balanced mechanical seals** with seal faces that are micro lapped to an optical flatness of better than 2 light bands. The seal faces are made of silicon carbide to provide the ultimate wear resistance in harsh and abrasive environments. While DEUBLIN's standard unions have a one-year warranty—the 2400 Series, due to its robust design and advanced technology, is offered with a **two-year warranty**.

In today's very competitive environment, *DEUBLIN* unions can help you reduce maintenance costs and enjoy the profitability of longer, high tonnage campaigns. *DEUBLIN* also offers **rebuilding and exchange programs** 

that can be designed to complement your section-rebuilding schedule. This assures you of always having a dependable quality union at a fraction of the cost of a new union. *DEUBLIN* 55 Series unions for Tunnel Furnace applications are featured in our Standard Union Catalog.

#### **Quality Credentials**

DEUBLIN pursues its design and manufacturing missions with a passionate belief in the premise that quality is designed-in, not inspected in—a philosophy that is at the heart of its independently registered ISO 9001 compliant Quality Management System. This recognition offers assurance that our customers' end-use environment, performance requirements and reliability expectations are always captured and expressed in our product designs, as well as at every stage of development and manufacture. It means that "lessons learned" in hundreds of product applications are projected forward into continual improvement of both our product and processes. Our ISO 9001 recognition is therefore simply more evidence of DEUBLIN's unmatched reputation for customer satisfaction and product quality.

In addition, *DEUBLIN* is certified as an Authorized Economic Operator (AEO), which provides assurance that *DEUBLIN*'s supply chain is approved as both secure and customs-reliable. This recognition fast-tracks the flow of goods and materials worldwide—a customer service advantage for all of our supply chain partners.

# MANUFACTURING PROCESS

Foundry/Casting

٧

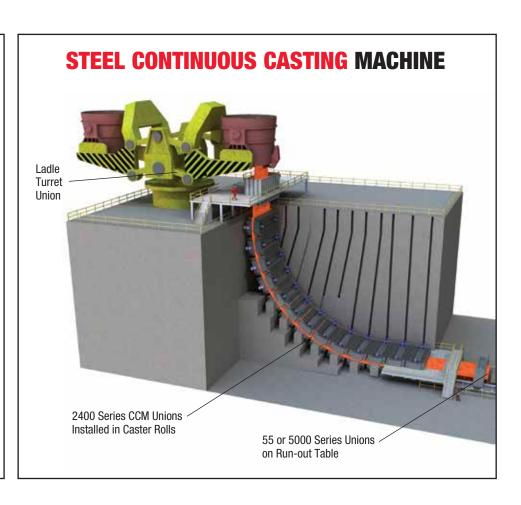
**Hot Rolled** 

٧

**Cold Rolled** 

٧

**Finishing** 



# **ROTATING UNIONS FOR CONTINUOUS CASTING**



OPERATING DATA	2400 SERIES					
Max. Pressure	150 PSI	10 bar				
Max. Speed	100 RPM	100/min				
Max. Temperature	250 °F	120 °C				

# **DEUBLIN** 2400 Series Rotating Union

- monoflow and duoflow design
- in-the-shaft mounted
- flanged housing or mounted with retaining plate
- high-wear resistant balanced mechanical seal
- seal combination: Silicon Carbide/Silicon Carbide
- brass housing and elbow
- stainless steel rotor and supply pipe
- long composite bearing
- bearing protected by O-ring
- full-media flow
- easily field repairable

Monoflow Rotating Union  A K 2×30°  Duoflow Rotating Union																					
Duoflow Rotating Union																					
						_ n	_							84	N	0	Р		l n		
DN	Туре	В	Order No	Α	С	D	<b>E</b> Ø	F Ø	<b>G</b> Ø	<b>H</b> Ø	J	K	L	M	N	U		Q	R Ø	S	kg
DN 15		B G ½	Order No 2412-002-100	<b>A</b> 50	42	43	40,08 40,33	52,1	<b>G</b> Ø 12,7	<b>H</b> Ø 40	<b>J</b> 5	<b>K</b> 22	15	36	41	35	_	ו	- -	- -	0,8
										Ø							-	,	- -		
15	Monoflow	<b>G</b> ½	2412-002-100	50	42	43	40,08 40,33	52,1	12,7	Ø 40	5	22	15	36	41	35	_	-	- 0	-	0,8
15 20	Monoflow	G 1/2	2412-002-100 2420-001-139	50 59	42 59	43 60	40,08 40,33 46,10 46,35	52,1 59	12,7 17,5	<ul><li>Ø</li><li>40</li><li>47</li></ul>	5 4,7	22 26,5	15 19,5	36 42	41 48	35	_	-	- 0	-	0,8
15 20 25		G ½ G ¾ G 1	2412-002-100 2420-001-139 2425-001-172	50 59 74	42 59 78	43 60 83	40,08 40,33 46,10 46,35 58,50 58,75	52,1 59 73	12,7 17,5 25	<ul><li>Ø</li><li>40</li><li>47</li><li>35</li></ul>	5 4,7 4,7	22 26,5 25,5	15 19,5 18,5	36 42 53,5	41 48 46	35 37 36,5	-	-	- - -	- -	0,8 1,2 1,3

\*Denotes Shaft Dimension

# **BEARINGLESS UNIONS FOR CONTINUOUS CASTING**

#### **DEUBLIN** Bearingless Technology

Max. Pressure

Max. Speed
Max. Temperature

Conventional unions are dependent on bearings for support and smooth low torque rotation. However, bearings inherently have limitations, one of which is premature failure as a result of side loading from piping connections. *DEUBLIN* has adapted this bearingless technology to CCM applications with proven in-the-field success. Call our Engineering Department for complete details and specifications.

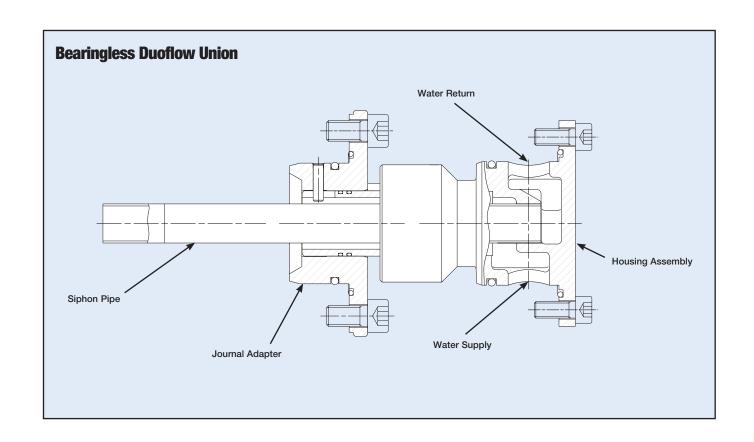


150 PSI 100 RPM

250 °F

# **DEUBLIN**Bearingless CCM Union

- monoflow and duoflow design
- hose-free installation
- integrated installation into the roller frame
- balanced mechanical seal
- seal combination: Silicon Carbide/Silicon Carbide
- brass housing
- stainless steel rotor and siphon pipe
- full-media flow
- easily field repairable
- · no internal bearing



10 bar

120°C

100/min

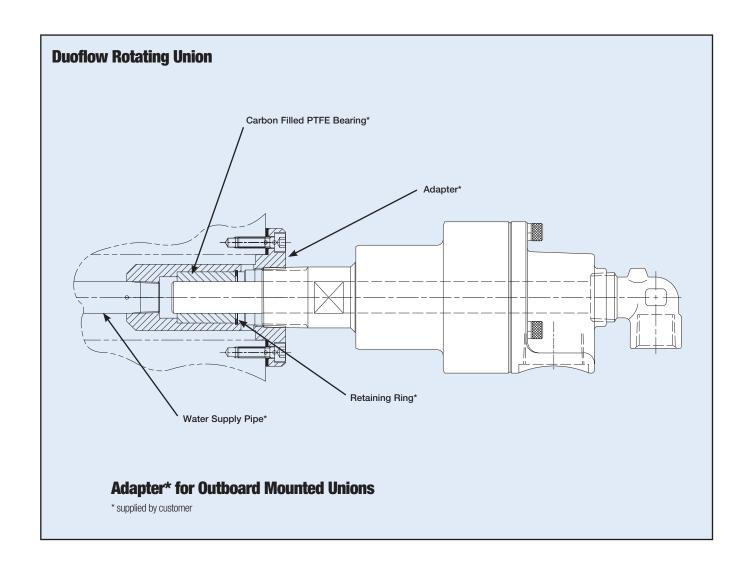
# **ROTATING UNIONS FOR CONTINUOUS CASTING**

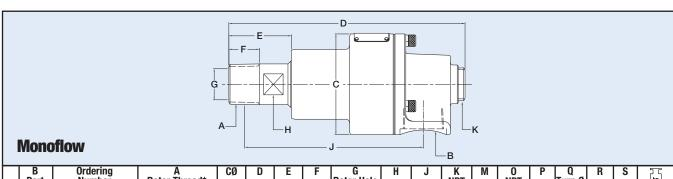


OPERATING DATA	5000 SERIES					
Max. Pressure	150 PSI	10 bar				
Max. Speed	100 RPM	100/min				
Max. Temperature	250 ℉	120 °C				

# **DEUBLIN** 5000 Series Rotating Union

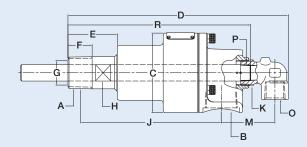
- monoflow and duoflow design
- externally mounted
- self-supported rotating union
- radial housing connection
- balanced mechanical seal
- seal combination standard: Carbon Graphite/Silicon Carbide
- keyed rotor seal
- cast iron body/brass end-cap
- stainless steel rotor (3/4"-11/2")
- engineered sleeve bearing
- easily field repairable
- special options: threaded vent holes





Г	B Port	Ordering Number	A Rotor Thread*	CØ	D	E	F	G Rotor Hole	Н	J	K NPT	M	O NPT	Р	Q Turn Ø	R	S	kg
		5075-001-101	¾" (NPT) RH	2%"	5%"	1½"	7/8"	11/16"	11/4"	4½"								3½#
	3/4"	5075-001-102	¾" (NPT) LH	Z 78	378	1 72	78	716	1 74	4/2	_		_	_			_	3/2#
	NPT	5075-001-117	G¾" (BSP) RH	67	150	38	19	17	32	105	_							1,6 Kg
		5075-001-118	G¾" (BSP) LH	07	150	30	19	17	32	105	_	_	_	_	_		_	1,0 Kg
∣≥		5100-060-160	1" (NPT) RH	31/4"	7¾"	1¾"	3/11	1"	11//8"	5½"	3/11							6#
Monoflow	1"	5100-060-161	1" (NPT) LH	3/4	1 78	1 74	74	1	I /8	J/2	/4						_	0#
<u>اق</u> ا	NPT	5100-060-171	G1" (BSP) RH	82	187	44	21,5	25,4	28	128	3/11							2,8 Kg
≥		5100-060-172	G1" (BSP) LH	02	107	44	21,3	25,4	20	120	/4		_				_	2,0 Ny
		5150-001-117	1½" (NPT) RH	41/4"	9%"	27/16"	13/16"	1½"	13/4"	71/16"	11/4"							12#
	11/2"	5150-001-118	1½" (NPT) LH	4 /4	378	Z /16	I 716	1 /2	1 /4	I /16	1 /4		_				_	12#
	NPT	5150-001-156	G1½" (BSP) RH	108	238	62	29	38	44	174	11/4"							5,6 Kg
		5150-001-157	G1½" (BSP) LH	100	230	02	29	30	44	174	1 /4				_	_	_	3,0 Kg

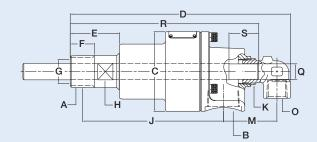
\*Female Thread also available



# **Duoflow-Fixed Supply Pipe**

	Port	Ordering Number	A Rotor Thread*	CØ	D	E	F	G Rotor Hole	Н	J	NPT	M	U NPT	Р	U Turn Ø	R	S	kg
Supply Pipe		5100-060-160-083	1" (NPT) RH	31/4"	87%"	1¾"	3/11	1"	11//8"	5½"	3/11	23/16"	1/11	¾" N.P.T.		75/"		6#
<u> </u>	1"	5100-060-161-083	1" (NPT) LH	3/4	0 /8	1 /4	/4	-	1 /8	J/2	/4	<b>Z</b> /16	/2	/8 IN.I . I .		1 /8		Uπ
[ 랿	NPT	5100-060-171-255	G1" (BSP) RH	82	225	44	21.5	25,4	28	128	3/11	55	1/2"	G%" (BSP)		183		2,8 Kg
Sp		5100-060-172-255	G1" (BSP) LH	02	223	44	21,5	25,4	20	120	/4	55	/2	u/8 (DSF)	_	103		2,0 Kg
Fixed		5150-001-117-013	1½" (NPT) RH	/I1/II	115/16"	27/.11	13/.11	1½"	13/11	71/."	11/11	215/16"	3/11	¾" N.P.T.		913/16"		12#
lخ	11/2"	5150-001-118-013	1½" (NPT) LH	4 /4	I I /16	Z/16	I /16	I /2	1 /4	<b>I</b> /16	1 /4	Z /16	74	/4 IN.F.I.	_	<b>9</b> /16		12#
Duoflo	NPT	5150-001-156-221	G1½" (BSP) RH	108	287	62	29	38	44	174	11/11	75	3/11	G¾" (BSP)		241		5,6 Kg
虘		5150-001-157-221	G1½" (BSP) LH	100	201	02	29	50	74	174	1 /4	13	/4	u/4 (DSF)		241		5,0 Kg

\*Female Thread also available



# **Duoflow-Rotating Supply Pipe**

	B Port	Ordering Number	A Rotor Thread*	CØ	D	Е	F	G Rotor Hole	Н	J	K NPT	M	O NPT	Р	Q Turn Ø	R	S	kg
Pipe		5100-060-160-163	1" (NPT) RH	31/4"	87%"	1¾"	3/11	1"	1½"	5½"	3/11	23/16"	1/2"		.621" .619"	7%6"	11/4"	6#
<u>~</u>	1"	5100-060-161-163	1" (NPT) LH	3/4	0 /8	1 /4	/4	1	1 /8	3/2	/4	Z/16	/2		.619"	1 /16	1 /4	0#
Supply	NPT	5100-060-171-347	G1" (BSP) RH	82	225	44	21,5	25,4	28	128	3/11	55	1//"		15,95 15,90	196	31	2,8 Kg
l gi		5100-060-172-347	G1" (BSP) LH	02	223	44	21,5	25,4	20	120	/4	55	/2		15,90	190	J1	2,0 Ny
-Rotating		5150-001-117-144	1½" (NPT) RH	41/4"	115/16"	27/.11	<b>1</b> 3/16"	1½"	13/11	71/16"	<b>1</b> 1/II	215/16"	3/11		1.000" .998"	915/16"	1¾"	12#
Į.	11/2"	5150-001-118-144	1½" (NPT) LH	4/4	I I /16	<b>Z</b> /16	I /16	I /2	1 74	I /16	1 /4	Z 716	/4		.998"	<b>9</b> /16	1 /4	12#
oflow	NPT	5150-001-156-468	G1½" (BSP) RH	108	287	62	29	38	44	174	11/4"	75	3/11		25,91 25,81	263	44	5,6 Kg
ă		5150-001-157-468	G1½" (BSP) LH	100	207	02	29	50	<u> </u>	174	1 /4	73	/4		25,81	203	-+4	3,0 Kg

\*Female Thread also available

# **ROTATING UNIONS FOR STEEL COIL WINDING**

# **Typical Examples**



# 2-Passage Rotating Union with Hydrostatic Seal

 for clamping-unclamping applications at steel-strip winders

<b>OPERATING DATA</b>	7100-535						
Max. Pressure	2,900 PSI	200 bar					
Max. Speed	500 RPM	500/min					
Max. Temperature	158 °F	70°C					




# 3-Passage Rotating Union with Hydrostatic Seal

 for clamping-unclamping applications at steel-strip winders

#### In combination with SP0077 (2-Passage)

• grease is supplied to the winding mandrel to lubricate the moving elements of the winder

<b>OPERATING DATA</b>	7100	-1010	SPO	077
Media	Hydr	aulic	Gre	ase
Max. Pressure	1,450 PSI	100 bar	5,800 PSI	400 bar
Max. Speed	450 RPM	450/min	600 RPM	600/min
Max. Temperature	160°F	70 °C	160°F	70 °C



Other Models Available

# 2-Passage Rotating Union with Mechanical Seal – for Around-the-Shaft Application

 for clamping-unclamping applications at steel-strip winders

## In combination with SP0077 (2-Passage)

 grease is supplied to the winding mandrel to lubricate the moving elements of the winder

OPERATING DATA	SPO	283	SP0077					
Media	Hydr	aulic	Gre	ase				
Max. Pressure	2,610 PSI	180 bar	5,800 PSI	400 bar				
Max. Speed	800 RPM	800/min	600 RPM	600/min				
Max. Temperature	160°F	70 °C	160 °F	70 °C				

# **UNIONS FOR LADLE TURRETS**



### **Ladle Turret Union**

- Ladle turrets require complex, heavy-duty multi-passage unions that support the hydraulic lifting of the ladle for each pour of molten metal. DEUBLIN Ladle Turret Unions accommodate multiple media including hydraulic oil, argon, air and water.
- Typical number of ports: up to 26.

<b>OPERATING DATA</b>	LADLE TURRET								
Media	Hydrau	Hydraulic Oil		gon	А	ir	Water		
Max. Pressure	3,625 PSI	250 bar	150 PSI	10 bar	150 PSI	10 bar	300 PSI	20 bar	
Max. Speed	20 RPM	20/min	20 RPM	20/min	20 RPM	20/min	20 RPM	20/min	
Max. Temperature	250 °F	120 °C	250 °F	120°C	250 °F	120 °C	250 °F	120°C	

# PLANE & SELF-ALIGNING SWIVEL JOINTS



## **Plane Swivel Joints**

- Handles 360° single & multi-plane swivel movement with positive sealing
- Available in 1" through 6" sizes in threaded, welded or flanged styles
- Available in three seal materials that are compatible with many gasses, fluid & chemicals
- Spring energized seals offer leak-tight sealing at all pressures, including vacuum
- Seal can be replaced without removing bearings



# **Self-Aligning Swivel Joints**

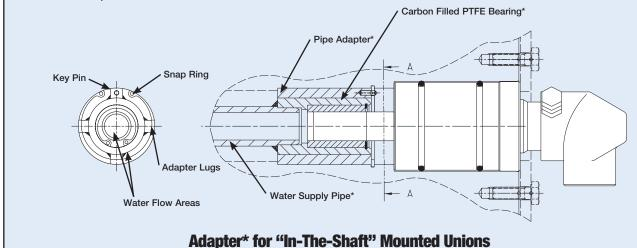
- Handles 360° rotary and 10° angular alignment motion with positive sealing
- Conveys hot and cold water, alternating steam and water and heat transfer fluids
- Eliminate the hazards of leaking pipe connections or catastrophic hose failures
- Outperforms and outlasts flexible hose with lower pressure drops

# **INSTALLATION INSTRUCTIONS**

#### PROPER MOUNTING ENSURES LONGER UNION LIFE

Flexible hose must be used to connect the rotating union to its supply and return lines. Flexible hose ensures less side load and wear on the bearing surfaces of the union. Rigid piping should not be used. The hose should connect directly to the union, if possible, by way of a live swivel that will eliminate any torsional stress from the pressurized hose. The table shows minimum recommended lengths for the different hose diameters to provide flexible installation.

	HOSE LENGTH							
HOSE DIAMETER	INCHES	mm						
1/2"	12	305						
3/4"	14	355						
1	16	405						
1 <sup>1</sup> /4"	18	460						
1 <sup>1</sup> /2"	20	510						




# Flexible Hose Installation Instructions for *DEUBLIN* Rotating Unions\*

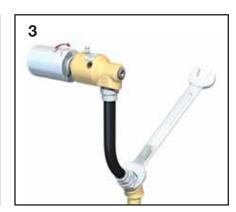


\* supplied by customer

Mount housing in a bench vise and install hose.



Install rotating union into machine.



Connect flexible hose to supply line.

\*Consult DEUBLIN website for installation instructions for Bearingless 2400 Unions.




DEUBLIN unions should not be used to convey flammable media (flash point  $\leq$  140 °F or 60 °C) as leakage may result in explosions or fires. DEUBLIN unions should be used in accordance with standard safety guidelines for the media, and in a well-ventilated area. The use of our product on hazardous or corrosive media is strictly forbidden.

# **ADDITIONAL LITERATURE**

# **DEUBLIN** Rotating Unions General Catalog

From the world leader in rotating unions, the *DEUBLIN* general engineering catalog provides application information and specifications for over 500 standard unions and 3000 models used with a broad range of materials, viscosities, temperatures, pressures and speeds. *DEUBLIN* unions accommodate water, steam, hot oil, coolant and air for thousands of manufacturing, equipment and process applications. Custom unions are also available to address specific requirements.



# **DEUBLIN** Rotating Unions for Machine Tool

Whether CNC machining centers or automotive transfer lines, *DEUBLIN* offers the broadest range of rotating union solutions for continuous through-the-spindle coolant applications. State-of-the-art features include silicon carbide seals, and dry running capability with or without pressure.



# **DEUBLIN** Steam Joints and Siphon Systems for the Paper Industry

*DEUBLIN* has a complete line of steam inducing and condensate removal products designed specifically for the paper industry. These products are contained in a dedicated catalog.

This line features the revolutionary FS Series Steam Joint with the Deltasint Stationary Siphon System designed and proven for today's high-speed paper machine's dryer sections.



# **DEUBLIN** Wind Energy Brochure

DEUBLIN manufactures a complete line of high pressure hydraulic unions for wind energy applications. Available in configurations ranging from monoflow to four passage designs, with central passages for cable connection to electrical slip rings. Durability features such as water resistant construction and hardened stainless steel rotors provide unparalleled lifecycle reliability over millions of cycles.



# **DEUBLIN Slip Ring Brochure**

DEUBLIN is a leader in the manufacturing of electrical slip rings, and complete slip ring/rotary union combinations for use in a variety of applications including wind turbines, robotics, centrifuges, milling, plastic molding, semiconductor and more. Custom slip rings can be designed to address such challenges as RF shielding, mixed signal handling, high frequency impedance matching, reduced temperature generation, and miniaturization.



Since its founding in 1945 as a small, family-owned business, Deublin consistently has adhered to a policy of designing and building the best products of their kind in the world. The result of this policy has been constant growth through the years, and for this we are grateful to our many loyal customers.

Today, Deublin is the world's largest manufacturer of rotating unions, with state-of-the-art factories, technical sales and service, and local stocking in 14 countries on four continents, as well as a worldwide distribution network operating from more than 60 countries. Our global organization and extensive catalog of field-tested products ensure a precise match between each customer's requirements and an engineered solution. Deublin has been part of the HOERBIGER Group since 2019 and forms the core of the Rotary Solutions division.

We cordially invite you to visit our modern manufacturing facilities in Waukegan, Illinois, USA; Mainz, Germany; Monteveglio, Italy; Dalian, China; and Sao Paulo, Brazil.





### **SERVICE AND STOCK ARE** AVAILABLE THROUGHOUT THE WORLD

www.deublin.eu

© 2014 DEUBLIN Company. All Rights Reserved. Update 2, 04-2021

## **AMERICA**

#### **DEUBLIN** USA

2050 Norman Drive Waukegan, IL 60085-6747 U.S.A Phone: +1 847-689 8600 Fax: +1 847-689 8690 E-Mail: cs@deublin.com

#### **DEUBLIN** Brazil

Rua Fagundes de Oliveira, 538 - Galpão A11 Piraporinha

09950-300 - Diadema - SP - Brasil

Phone: +55 11-2455 3245 +55 11-2455 2358 Fax:

E-Mail:

deublinbrasil@deublinbrasil.deublin.com.br

#### **DEUBLIN** Mexico

Norte 79-A No. 77, Col. Claveria 02080 Mexico, D.F. Phone: +52 55-5342 0362

+52 55-5342 0157 E-Mail: deublinmexicocs@deublin.com

#### ASIA

#### **DEUBLIN** China

No. 2, 6th DD Street, DD Port Dalian, 116620, China Phone: +86 411-8754 9678

+86 411-8754 9679 E-Mail: info@deublin.cn

Shanghai Branch Office Room 15A07, Wangjiao Plaza

No. 175 East Yan'an Road, Huangpu District

Shanghai 200002

Phone: +86 21-5298 0791 Fax: +86 21-5298 0790 E-Mail: info@deublin.cn

#### **DEUBLIN** Asia Pacific

51 Goldhill Plaza

#17-02 Singapore 308900 Phone: +65 6259-92 25 Fax: +65 6259-97 23 E-Mail: deublin@singnet.com.sg

#### **DEUBLIN** Japan

2-13-1, Minamihanayashiki, Kawanishi City

Hyogo 666-0026, Japan Phone: +81 72-757 0099 Fax: +81 72-757 0120

E-Mail: customerservice@deublin.jp

2-4-10-3F, Ryogoku, Sumida-ku Tokyo 130-0026, Japan Phone: +81 35-625 0777 Fax: +81 35-625 0888

E-Mail: customerservice@deublin.jp 1-9-2-4F, Mikawaanjo-cho, Anjo City

Aichi 446-0056, Japan Phone: +81 566-71 4360 Fax: +81 566-71 4361

E-Mail: customerservice@deublin.jp

#### **DEUBLIN** Korea

Star Tower #1003, Sangdaewon-dong 223-25, Jungwon-gu, Seongnam-si, Gyeonggi-do,

South Korea

Phone: +82 31-8018 5777 Fax: +82 31-8018 5780

E-Mail: customerservice@deublin.co.kr

#### **EUROPE**

#### **DEUBLIN** Germanv

Florenz-Allee 1

55129 Mainz, Germany Phone: +49 6131-49980 E-Mail: info@deublin.de

#### **DEUBLIN** Italy

Via Guido Rossa 9 - Loc. Monteveglio 40053 Comune di Valsamoggia (BO), Italy

Phone: +39 051-835611 +39 051-832091 E-Mail: info@deublin.it

#### **DEUBLIN** Austria

Lainzer Straße 35 1130 Wien, Austria Phone: +43 1-8768450 Fax: +43 1-876845030 E-Mail: info@deublin.at

#### **DEUBLIN** France

61 Bis, Avenue de l'Europe Z.A.C de la Malnoue 77184 Emerainville, France Phone: +33 1-64616161 Fax: +33 1-64616364 E-Mail: service.client@deublin.eu

#### **DEUBLIN** Poland

ul. Bierutowska 57-59 51-317 Wrocław. Poland Phone: +48 71-3528152 +48 71-3207306 E-Mail: info@deublin.pl

#### **DEUBLIN** Spain

C/ Lola Anglada, 20 08228 Les Fonts (Terrassa), Spain Phone: +34 93-221 1223 E-Mail: deublin@deublin.es

#### **DEUBLIN** United Kingdom

6 Sopwith Park, Royce Close, West Portway

Andover SP10 3TS, UK
Phone: +44 1264-33 3355
Fax: +44 1264-33 3304 E-Mail: info@deublin.co.uk